Milbon Co., Ltd. FY2018 Second Quarter (January 1, 2018 – June 30, 2018) Financial Results Presentation Materials





July 25, 2018

Find Your Beauty **MILBON**

Table of Contents

- P3 Consolidated Operating Results
- P4 Consolidated Sales by Product Category
- P10 Consolidated Statement of Earnings
- P11 Consolidated Trends in Capital Expenditures and R&D Expenses
- P12 Trends in Market Related Data, Trends in FPs
- P13 Outlook of Milbon Group
- P14 Outlook of Overseas Subsidiaries
- P16 Progress in FY2018 (59th Term)

Find Your Beauty **MILBON**

Starting in the previous fiscal year, the Company changed its fiscal year end from December 20 to December 31. Additionally, the Company's consolidated subsidiaries changed their fiscal year end from September 30 to December 31. While the second quarter of the fiscal year under review covers the six month period from January 1, 2018 to June 30, 2018, the second quarter of the previous fiscal year covered the six month period from December 21, 2016 to June 20, 2017 (for consolidated subsidiaries, the period of October 1, 2016 to March 31, 2017).

	Notation in these materials	Respective periods	Periods for subsidiaries
Second quarter of the fiscal year under review	FY2018 6 months	January 1, 2018 to June 30, 2018 (6 months)	January 1, 2018 to June 30, 2018 (6 months)
Second quarter of the previous fiscal year	FY 2017 6 months	December 21, 2016 to June 20, 2017 (6 months)	October 1, 2016 to March 31, 2017 (6 months)

Consolidated Operating Results (FY2018 6 months)

Sales grew steadily both in Japan and overseas					
(Unit: million yen)					
	FY2017 6 months *)	FY2018 6 months *)	Increase/ Decrease	Increase/ Decrease ratio (%)	
Net sales	14,956	16,802	1,846	12.3	
Gross profit	10,069	11,752	1,683	16.7	
SG&A expenses	7,736	8,777	1,041	13.5	
Operating income	2,333	2,975	642	27.5	
Ordinary income	2,147	2,746	599	27.9	
Profit attributable to owners of parent	1,508	2,137	628	41.7	
*) See page 3 for the corresponding periods. Find Your Beauty MILBON					
Copyright © 2018 Milbon. All rights reserved. 3					

(FY2018 6 mon	ths)

(Unit: million yen)

FY2017 6 months*)	FY2018 6 months *)	Increase/Decrease	Increase/Decrease ratio (%)
8,680	9,995	1,315	15.1

- Sales have been steady for the premium brands Aujua and "milbon."
- The upgrade of the full Aujua line was completed with the scalp care series in May. This upgrade invigorated activities aimed at client salons and enhanced scalp care proposals, which had faced issues, resulting in significantly increased sales.

*) See page 3 for the corresponding periods.

Find Your Beauty MILBON

A Premium Brand, Aujua

Upgraded scalp care series launched in May is also well received

Number of sa	(Unit: salons)			
FY2017 year-end	FY2018 Q2-end	Increase/ Decrease	Increase/ Decrease ratio (%)	
3,166	3,513	347 11.0		
Sales (FY2018 6 months)			(Unit: million yen)	
FY2017 6 months ^{*2)}	FY2018 6 months ^{*2)}	Increase/ Decrease	Increase/ Decrease ratio (%)	
2,299	2,886	587	25.5	

Brand concept

A hair care brand that nurtures the beauty of Japanese women's hair, born from the climate, culture and hair characteristics of Japan

What is Aujua?

Hair care that supports beauty, now and into the future, by addressing each individual's hair and skin concerns and choosing the most appropriate item for that time.

This is Aujua.

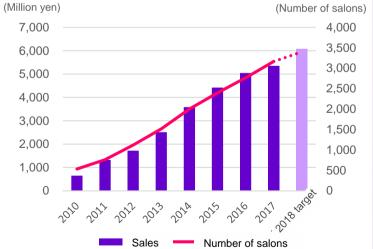
Product range

A wide-ranging line-up that suits the hair texture of individual customers

- 4 series
 Aging care series
 Hair care series
 Scalp care series
 Climatic care series

 12 lines
- 12 intes • 80 items





*1) Figures for Japan are the number of registered salons. Figures for overseas are calculated based on shipments over a one-year period.
 *2) Figures are on a non-consolidated basis. See page 3 for the corresponding periods.

Copyright © 2018 Milbon. All rights reserved.

5

A Premium Brand, "milbon"

Steady progress in salons, overseas rollout in 11 countries

Number of salons *1) (Unit: salons				
FY2017 year-end	FY2018 Q2-end	Increase/ Decrease	Increase/ Decrease ratio (%)	
3,966	4,996	1,030	26.0	
Sales (FY201	8 6 months)		(Unit: million yen)	-
FY2017 6 months ^{*2)}	FY2018 6 months ^{*2)}	Increase/ Decrease	Increase/ Decrease ratio (%)	(Million yen 2,500
594	948	353	59.5	2,000

Brand concept

A system hair care brand that cultivates the "unique beauty" of each individual, with 360° shiny hair

Countries with Salons

USA, Hong Kong, China, Thailand, Taiwan, Turkey, Malaysia, Vietnam, Indonesia, Singapore and Germany

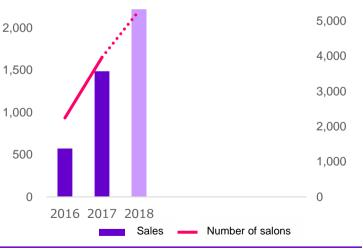
What is "milbon"?

We conducted an in-depth analysis of the inner structure of the hair of women from 20 countries around the world, using our proprietary CT scanning technology, and discovered a universal form of hair damage . Accordingly, we developed a hair care line containing ingredients capable of repairing such damaged hair and increasing the density within each strand of hair.

"milbon" is a system hair care product for developing shiny, beautiful hair from the core.



Trend in sales & number of salons (Number of salons)
 500 6,000



*1) Figures for Japan are the number of registered salons. Figures for overseas are calculated based on shipments over a one-year period.
 *2) Figures are on a non-consolidated basis. See page 3 for the corresponding periods.

Consolidated Sales by Product Category [Hair Coloring Product]

With additional color, Addicthy, which was launched last year, drove sales of hair coloring products

(FY2018 6 months)			(Unit: million yen)
FY2017 6 months*)	FY2018 6 months *)	Increase/Decrease	Increase/Decrease ratio (%)
5,462	5,886	424	7.8

• Ordeve Addicthy, launched in February 2017, was well received. We added a new color that eliminates any shades of yellow, broadening the scope of proposals with vibrant shades of colors unique to Addicthy. At Addicthy introduced salons, this additional color has been steadily introduced, and with increasing repeat rates of existing colors, driving sales growth.

*) See page 3 for the corresponding periods.

Find Your Beauty MILBON

A Premium Organic Brand, Villa Lodola (1)

Villa Lodola Color continues to be well-received and to drive brand sales

Number of salons (Unit: sal			
FY2017 year-end	FY2018 Q2-end	Increase/ Decrease	Increase/ Decrease ratio (%)
6,895	7,507	612	8.9
Sales (FY201	8 6 months)		(Unit: million yen)
		Increase/	Increase/
FY2017 6 months*)	FY2018 6 months*)	Decrease	Decrease ratio (%)

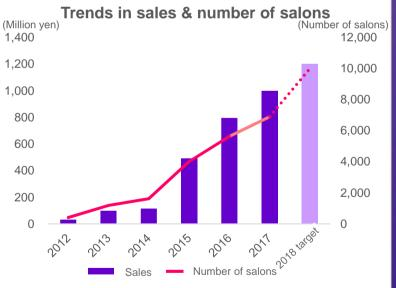
Brand concept

Nurtured in the soil of Italy, these *gifts from nature* bring out the authentic beauty of your hair and scalp.

What is Villa Lodola?

Based on the concept of "Beauty, the Organic Way," Villa Lodola is a true organic brand that thoroughly cares about the natural environment not only for the product itself but also in its container, production phase and promotional tools. All of the products are certified by ICEA, an Italian authority. Villa Lodola supports organic choices, with hair care products nurtured in the soil of Italy, bringing out true beauty.





*) Figures are on a non-consolidated basis. See page 3 for the corresponding periods. Find Your Beauty **MILBON**

A Premium Organic Brand, Villa Lodola (2)

Core Product

Villa Lodola Color

With 92% natural ingredients, the product's formulation utilizes the power of plants. It brings comfort of an organic product across all aspects, including during application, the finish and continued use.

Sales (FY2018 6 months)

Sales (1 12010	5 0 monthsj		(Unit: million yen)
FY2017 6 months *)	FY2018 6 months *)	Increase/ Decrease	Increase/ Decrease ratio (%)
316	371	55	17.5



FY2015 Debut

*) See page 3 for the corresponding periods.

Find Your Beauty MILBON

Consolidated Statement of Earnings (FY2018 6 months)

<Consolidated Statement of Earnings> (Unit: million yen)

FY2018

6 months

9.995

5,886

819

101

% total

sales

59.5

35.0

4.9

0.6

FY2017

6 months

8.680

5,462

709

104

Hair care products

Permanent wave

Hair coloring

products

products

Others

10

(Unit: million yen)

Increase/

Decrease

1.315

424

109

(3)

Increase/

Decrease

ratio (%)

15.1

7.8

15.4

(2.9)

	Amo	ount	Increase/	Increase/ Decrease	
	FY2017 6 months ^{*)}	FY2018 6 months [*])	Decrease	ratio (%)	
Sales	14,956	16,802	1,846	12.3	
Cost of sales	4,887	5,050	162	3.3 *	1
Gross profit	10,069	11,752	1,683	16.7	
SG&A expenses	7,736	8,777	1,041	13.5	
Operating income	2,333	2,975	642	27.5 *	2
Ordinary income	2,147	2,746	599	27.9	
Profit attributable to owners of parent	1,508	2,137	628	41.7	3

<Major factors for the increase/decrease>

- *1 Cost of sales: Impact of much fewer returns of previous version of Aujua than expected, etc.
- *2 Operating income: Increase due to sales growth and above factor
- *3 Profit attributable to owners of parent: Increase due to above factors and sale of a portion of cross-held shares

*Supplemental Info. – Return to shareholders <Dividends>

(Unit: yen)

	FY2016	FY2017	FY2018
End of 2Q	38	40	24
End of FY	40	52	(Plan) 24
Total	78	92	(Plan) 48

*) See page 3 for the corresponding periods.

Copyright © 2018 Milbon. All rights reserved.

Find Your Beauty **MILBON**

Consolidated Trends in Capital Expenditures and R&D Expenses

(Unit: million yen)

Catego	ory	FY2014	FY2015	FY2016	FY2017	FY2018 Jan.–Jun.	FY2018 Plan
Capital expend	ditures	1,028	2,779	4,262	1,570	670	1,668
Depreciation a amortization	and	1,004	1,033	1,077	1,272	666	1,376
	Amount	1,168	1,214	1,232	1,422	712	1,448
R&D exp.	% to sales	4.6	4.4	4.2	4.3	4.2	4.3

FY2018 CAPEX Main Items (Plan)

- Compounding equipment for plant (4-ton vacuum tank)
- Relocation and expansion of Fukuoka Branch
- Relocation and expansion of Okayama Sales Office
- Renovation of Central Research Institute

Find Your Beauty MILBON

Trends in Market Related Data, Trends in Fieldpersons (FPs)

Market trends	s (Japan)						
	2012	2013	2014	2015	2016	2017	Remarks
Number of salons (salons)	231,134	234,089	237,525	240,299	243,360	_	Ministry of Health, Labour and Welfare, Report on Public Health Administration and Services
Number of hair dressers (people)	479,509	487,636	496,697	504,698	509,279	—	Number of beauty salon facilities / number of employees (year-end)
Number of beauty customers (thousand people)	39,076	38,468	37,847	37,395	37,023	36,526 (As of Feb. 1)	Statistics Bureau, Ministry of Internal Affairs and Communications: Population statistics as of October 1 st of each year Population statistics for females aged 15 to 64

Fieldpersons trends (by country) (Number of FPs / As of January 1, the beginning of the fiscal year (As of December 21 for 2017 and before))

	2014	2015	2016	2017 *1)	2018	
JAPAN	216	237	249	258	269	l
Milbon Co., Ltd.	104	100	102	105		
USA	12	12	9	12	13	1
MILBON USA, INC.	40	53	63	48		3
CHINA Milbon Trading	17	18	18	19	22	
(Shanghai) Co., Ltd.	25	36	40	50		(
KOREA Milbon Korea Co., Ltd.	17	19	20	23	25	
	64	75	80	84		
THAILAND Milbon (Thailand) Co.,	6	6	6	9	7	
Ltd.	8	15	14	13		
Others *2)	12	16	19	24	26	
	46	42	47	38		

Upper column: Number of FPs (persons) Lower column: Sales per FP (million yen)

13 FPs joined in October 2017, and are currently in OJT on site 31 FPs joined in April 2018, and are currently in training

(The above 44 FPs are not included in the left chart.)

*1) Calculations are based on values adjusted for 12 months.

Find Your Beauty **MILBON**

*2) Taiwan, Hong Kong, Vietnam, Malaysia, Turkey, Indonesia, the Philippines, Singapore, Germany and others Copyright © 2018 Milbon. All rights reserved.

Outlook of Milbon Group

Double-digit growth in Japan

(comparison periods differ for overseas subsidiaries due to change to fiscal year end; see next page)

(FY2018 6 months)

· · · · · · · · · · · · · · · · · · ·					(0	nit. million yen)			
	FY2017 6 months ^{*1})	FY2018 6 months *1)	Increase/ Decrease ratio (%)	Start operations	Forex rates FY2017 (Yen)	Forex rates FY2018 (Yen)			
Japan Milbon Co., Ltd.	12,847	14,188	10.4	1960	-	-			
USA	076	005		2004	1 dollar =				
MILBON USA, INC.	276	305	_	2004	2004	2004	2004	111.59	108.67
CHINA	404	700		2000	1 yuan =				
Milbon Trading (Shanghai) Co., Ltd.	431	706	_	2009	16.27	17.09			
KOREA	000	004		2000	1 won =				
Milbon Korea Co., Ltd.	886	981	_	2009	0.0959	0.0999			
THAILAND	50			0040	1 baht =				
Milbon (Thailand) Co., Ltd.	53	55	_	2013	3.14	3.44			
Others *2)	460	565	22.7	-	-	-			

*1) See page 3 for the corresponding periods.

(Unit: million ven)

*2) Taiwan, Hong Kong, Vietnam, Malaysia, Turkey, Indonesia, the Philippines, Singapore, Germany and others Copyright © 2018 Milbon. All rights reserved.

Outlook of Overseas Subsidiaries (1)

 For the outlook of overseas subsidiaries, comments are based on year-on-year comparisons for the period of January through June (6 months), with figures in local currencies.

	Currencies (unit)	FY2017 (Jan.–Jun.)	FY2018 (Jan.–Jun.)	Increase/ Decrease ratio (%)
USA MILBON USA, INC.	US dollar (thousand)	2,629	2,821	7.3
CHINA Milbon Trading (Shanghai) Co., Ltd.	Yuan (thousand)	30,692	41,351	34.7
KOREA Milbon Korea Co., Ltd.	Won (million)	9,909	9,827	(0.8)
THAILAND Milbon (Thailand) Co., Ltd.	Baht (thousand)	18,699	16,164	(13.6)

USA (MILBON USA, Inc.)

The direct sales category is performing well as our sales strategy of targeting 25 high-end Manhattan salons succeeded. In the distributor category as well, efforts to strengthen relationships with distributors are beginning to show results. On the product front, "milbon" is growing significantly as a result of focused activities and a positive reception for proposals suited to each season. In the second half, we plan to introduce the fashion color Ordeve Addicthy and gray-hair coloring product Ordeve beauté for the Asian black hair market, and market expansion is anticipated. This introduction will precede the launch of hair coloring products for European and US markets in 2019.

CHINA (Milbon Trading (Shanghai) Co., Ltd.)

The direct sales and distributor areas both grew substantially, increasing by 30% year on year. By product, the fashion color Ordeve is progressing steadily, partly due to the results of holding seminars for color specialists in each area. In hair care products, we have begun to generate reliable repeats for "milbon" by focusing educational activities on 40 salons and launching the styling series Creative Style.

KOREA (Milbon Korea Co., Ltd.)

Milbon distributors are being affected by the continuous entry into the market of low-priced hair coloring products from competitors, and we are struggling somewhat. We are competing on our superiority with respect to quality and education. Still, winning customers back is expected to take some time. In hair care products, the upgrade of Aujua was completed for the hair care series in April and is scheduled for the scalp care series in September. The Nigelle jelly series launched in May has also been well received in the market. With regard to perms, Neo Liscio, which is highly regarded in Japan, is scheduled for introduction in August, and strong performance is expected going forward.

THAILAND (Milbon (Thailand) Co., Ltd.)

Although sales fell significantly year on year in the first quarter of FY2018 owing to the impact of a large order at the end of the previous fiscal year as a result of a narrowing of our focus to a single distributor, performance is beginning to recover steadily due to the introduction of the new "milbon" line and continued implementation of perm workshops. One factor in the recovery is that distributors have become able to confidently conduct Milbon product seminars, thanks to a stronger collaborative structure that includes training conducted in Japan for educators who work at the distributors.

Milbon Group

Progress in FY2018 (59th Term)

Ryuji Sato, President and CEO

Find Your Beauty MILBON

FY2018 Domestic Environment	: (1)						
Growth factors based o	Growth factors based on current situation						
(1) Product capabilities							
<hair care="" products=""></hair>	Aujua						
	"milbon"						
	Elujuda, Jemile Fran						
<hair coloring="" products=""></hair>	Ordeve Addicthy						
<permanent products=""></permanent>	Neo Liscio						
(2) Salon market							
J J	Aujua contributed to higher productivity acquired through Addicthy and "milbon"						
(3) Collaboration with distributionProject to create successf							

Find Your Beauty MILBON

Copyright © 2018 Milbon. All rights reserved.

FY2018 Overseas Markets (1)

East Asia

Continued growth in Chinese market

[Market changes]

Change in awareness at leading salons and young salons

- (1) Awareness regarding service and customer contact
- (2) Awareness regarding human resources development efforts

Korean Market is recovering steadily from a temporary drop

Southeast Asia

Malaysia Plan to convert to local subsidiary in 2019
 Established new representative office in Singapore in March 2018

Vietnam Plan to convert to local subsidiary during the year

Find Your Beauty **MILBON**

Designer education event aimed at Japan and rest of Asia

DA Inspire^{*}) Area competitions held in FY2017

8 areas in Japan (Sapporo, Sendai, Tokyo, Kanazawa, Nagoya, Osaka, Hiroshima, Fukuoka) 3 areas overseas (Malaysia, Taiwan, Korea)

June 19: DA Grand Prix Finals

*DA of the Year selected from Grand Prix winners in each DA area

Evening of June 19: Milbon Designers Award

*Award ceremony for DA of the Year

Photo Revolution of the Year awarded at same time after selection by screening committee



DA scheduled to be held in Shanghai starting in FY2018, expanding to 4 areas overseas

*) DA (Designer's Ability) Inspire is an educational event aimed at allowing hair designers to expand their potential by reflecting on their own sensitivity.

Find Your Beauty MILBON

FY2018 Overseas Markets (2) North America "milbon": Introduction in high-end Manhattan salons begins Development of hair coloring products for European and US markets: steady progress Ordeve Addicthy, Ordeve beauté: Launch scheduled for Asian black hair market at the end of 2018, prior to launch of hair coloring products for European and US markets Find Your Beauty **MILBON**

20

FY2018 Cosmetic Products Business Progress

Sales – Education System

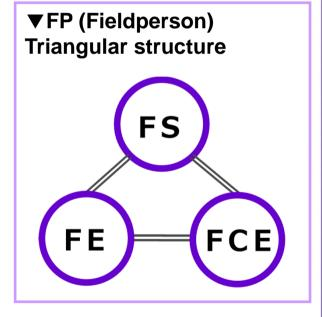
[Toward establishment of education system]

- ◆ 21 FCEs (Field Cosmetics Educators) selected
 - Plan to assign 7 units, each consisting of 3 FCEs for one branch
- Start of training Six months, starting in October 2018
 - FCE (Field Cosmetics Educator)

3 or 4 courses, starting in 2018

- FS (Field Sales)
- FE (Field Educator)

Advance launch scheduled for spring 2019



Outlook of consolidated operating forecasts for FY 2018

The consolidated operating forecasts have been revised upward, taking into consideration the first half results and stable growth in the second half.
(Unit: million yen)

	FY2018 1H			-year targets revision)	FY2018 full-year targets (after revision)		
	Amount	Increase/ Decrease ratio (%) (Year-on-year)	Amount (A)	Increase/ Decrease ratio (%) (Year-on-year)*	Amount (B)	Amount change from targets before revision (B-A)	Increase/ Decrease ratio (%) (Year-on-year)*
Net sales	16,802	12.3	34,000	7.2	34,700	700	9.4
Operating income	2,975	27.5	5,740	8.0	6,160	420	15.9
Ordinary income	2,746	27.9	5,270	5.8	5,640	370	13.2
Profit attributable to owners of parent	2,137	41.7	3,990	5.4	4,240	250	12.0

*Because FY2017 was an irregular accounting period, values are compared with adjusted amounts for a 12-month period calculated for comparison.

Find Your Beauty MILBON



Statements concerning the future such as the earnings forecasts given in this document are based on information currently in the possession of the Company and on assumptions that the Company considers reasonable.