
## Milbon Co., Ltd. FY2021 Financial Results



February 10, 2022

© 2022 MILBON Co., Ltd.

Find Your Beauty MILBON

#### **Table of Contents**

- P2 Consolidated Operating Results
- P3 Consolidated Net Sales by Product Category
- P14 Consolidated Statement of Earnings
- P15 Consolidated Trends in Capital Expenditures and R&D Expenses
- P16 Trends in Fieldpersons (FPs), Market Related Data
- P17 Consolidated Net Sales in Japan and Overseas
- P18 Consolidated Operating Income in Japan and Overseas
- P19 Outlook of Overseas Subsidiaries
- P21 Appendix
- P22 Milbon Group Medium-Term Management Plan for 2022–2026 New Stage for the Future

NOTE : Figures by brand are based on consolidated gross sales figures.

#### **Consolidated Operating Results**

- As a result of continuing to work closely with salons in cooperation with distributors even amidst the COVID-19 pandemic, our sales remained robust, with a 14.7% increase compared to 2019, prior to the impact of the pandemic. As for overseas sales, all 3 major countries remained strong despite China being impacted by the regulations placed due to the pandemic.
- Operating income grew significantly due to the absorption of fixed costs resulting from the effects of higher sales and the curtailment of activity costs due to COVID-19.

(Unit: million yen)

	FY2020	% total	FY2021	% total	Increase/ Decrease	Increase/ Decrease ratio (%)
Net sales	35,725	100.0	41,582	100.0	5,857	16.4
Gross profit	23,385	65.5	27,498	66.1	4,113	17.6
SG&A expenses	16,990	47.6	19,681	47.3	2,690	15.8
Operating income	6,394	17.9	7,817	18.8	1,422	22.3
Ordinary income	5,791	16.2	7,158	17.2	1,367	23.6
Profit attributable to owners of parent	4,204	11.8	5,109	12.3	905	21.5

#### Consolidated Net Sales by Product Category [Hair Care Products (1)]

#### **Consolidated Net Sales**

(Unit: million yen)

FY2020	FY2021	Increase/ Decrease	Increase/ Decrease ratio (%)
21,135	24,466	3,331	15.8

- Premium brands were up 25.6% YoY, driving growth in the overall hair care sales. For Aujua, the Hair Care Series Repairlity Line, launched in February, exceeded the annual target by 60%. For Global Milbon, in addition to progress in creating customer touchpoints in each country, the newly launched Premium Position grew steadily, although it did not achieve the target.
- The target number of registered members of milbon:iD largely exceeded the revised target. There are 3,254 salons registered with a total of approximately 170,000 registered members.
- Professional brands were up 8.9%. The brand overall saw strong sales of the newly launched Elujuda Bleach Care with high popularity and SNS-based exposure to customers. GRANDLINKAGE was largely in line with the plan, despite delays in switching from existing items.

 $\ast$  Sales growth by brand is based on consolidated gross sales.

#### Consolidated Sales by Product Category [Hair Care Products (2)]

#### New Products FY2021

#### Aujua Hair care Series Repairlity Line

A hair care series that cares for hair damage due to bleach and makes a smooth hair from inside.

	(	Unit: million yen)
FY2021 target	FY2021	Progress rate (%)
800	1,292	161.5

#### **Global Milbon Premium Position**

A new line of Global Milbon that pursues even higher quality and leads to "more beautiful hair" that is shiny, bouncy and rich in moisture.

	(	Unit: million yen)
FY2021 target	FY2021	Progress rate (%)
400	387	96.8





June 10, 2021 Debut

#### Consolidated Sales by Product Category [Hair Care Products (3)]

#### GRANDLINKAGE

A new color care brand that sustains the colors and hair becomes easy to manage after coloring at the salon. (Unit: million yen)

FY2021 target	FY2021	Progress rate (%)
1,200	1,165	97.1

#### Elujuda Bleach Care

Oil-based leave-in treatments that make bleached hair move smoothly and clump well. (Unit: million yen)

	FY2021 target	FY2021	Progress rate (%)
-	500	501	100.3

**Cronna Sparkling Scalp Essence** 



	arbonated solution for the scalp that eliminates complex scalp stress and leads to healthy hair. (Unit: million yen)				
FY2021 target	FY2021	Progress rate (%)	An and a second s		
30	62	207.5	September 9, 2021 Debut		

#### A Premium Brand, Aujua

Launch of new products and increase in milbon:iD registered members contribute to sales growth

21.9

Number of sa	lons		(Unit: salons)
FY2020 *	FY2021 *	Increase/ Decrease	Increase/ Decrease ratio (%)
4,222	4,946	724	11.7
Consolidated	sales		(Unit: million yen)
FY2020	FY2021	Increase/ Decrease	Increase/ Decrease ratio (%)

1,740

**Product range** 

Eternal stage series

Aging care series

Hair care series

Aujua supports diverse perspectives on

addressing each individuals' hair and skin

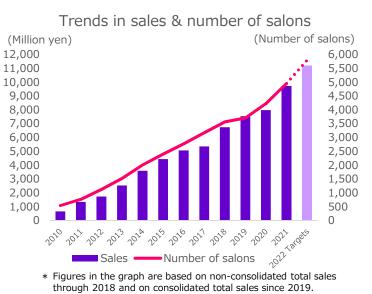
beauty, now and into the future, by

concerns and offering the most

appropriate item for that time.

•5 series / 15 lines / 96 items





#### Scalp care series Climatic care series

\* Calculated based on the past year's shipment results for both Japan and overseas.

9,700

7,960

A premium hair care brand born in

consideration of Japan's social climate,

culture, and characteristics of the hair

A wide range of product lineups offering

personalized treatment for each

individual's needs and hair type

**Brand concept** 

of the Japanese people.

What is Aujua?

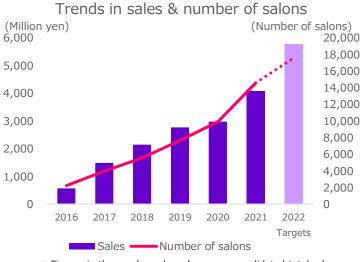
6

#### A Premium Brand, Global Milbon

Growth driven by the further creation of customer touchpoints, as well as by the sales of the new Premium Position Line

Number of sa	(Unit: salons)		
FY2020 *	FY2021 *	Increase/ Decrease	Increase/ Decrease ratio (%)
9,916	14,575	4,659	47.0
Consolidated sales			(Unit: million yen)
FY2020	FY2021	Increase/ Decrease	Increase/ Decrease ratio (%)
2,975	4,082	1,106	37.2





\* Figures in the graph are based on non-consolidated total sales through 2018 and on consolidated total sales since 2019.

The brand is available in the following countries and regions:

Japan, USA, Hong Kong, China, Thailand, Taiwan, Turkey, Malaysia, Vietnam, Indonesia, the Philippines, Singapore, Germany, Korea

#### What is "Global Milbon"?

Based on the hair research technology we have cultivated since our founding, we analyzed diverse hair characteristics from 20 countries. Our analysis broke down the factors for common hair damage phenomena derived from our research, leading to the establishment of a new hair care system. This line contains ingredients that penetrates the shaft with its high affinity to repair hair's inner porosity and to improve hair's overall integrity, from the inside out.

\* Calculated based on the past year's shipment results for both Japan and overseas.

**Brand concept** 

Degree Beautiful Hair."

A system hair care brand that

cultivates the "unique beauty" of

**Countries with salons** 

each individual, achieving "360

#### Consolidated Sales by Product Category [Hair Coloring Products (1)]

#### **Consolidated Sales**

(Unit: million yen)

FY2020	FY2021	Increase/ Decrease	Increase/ Decrease ratio (%)
12,594	14,813	2,219	17.6

- Demand for design color continues to be strong, and sales of Ordeve Addicthy grew strongly in response to the trend of hair bleaching. This is the driving force behind the 25.4% YoY increase in fashion color.
- As for Ordeve Seedil, a hair coloring line for gray hair, although the creation of the touchpoints progressed, sales did not reach expectations.

 $\ast$  Sales growth by brand is based on consolidated gross sales.

#### Consolidated Sales by Product Category [Hair Coloring Products (2)]

# Core Product FY2021

#### **Ordeve Addicthy**

Erases red-tinged brown with high saturation blue. With clear and transparent color expression, it lets customers freely realize individual hair color designs.

(Unit: million yen)

FY2020	FY2021	Increase/ Decrease	Increase/ Decrease ratio (%)
4,630	6,212	1,582	34.2



#### FY2017 Debut

#### A Premium Organic Brand, Villa Lodola (1)

A steady increase in the number of touchpoints and sales as a result of consistent activities centered on the collaboration with distributors

Number of salons			(Unit: salons)
FY2020	FY2021	Increase/ Decrease	Increase/ Decrease ratio (%)
10,128	11,317	1,189	11.7
Consolidated sales			(Unit: million yen)
FY2020	FY2021	Increase/ Decrease	Increase/ Decrease ratio (%)
1,101	1,222	121	11.0

#### **Brand concept**

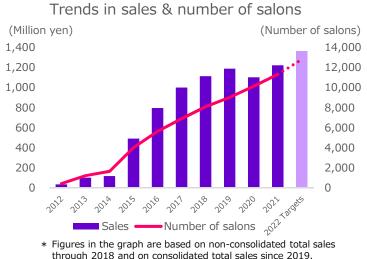
Organic brand that proposes lifestyles that fulfill the beauty of people and the environment

#### What is Villa Lodola?

Based on the philosophy of "Beauty, the Organic Way," Villa Lodola is a true organic brand that thoroughly cares about the natural environment not only for the product itself but also in its container, production phase and promotional tools.

All of the products are certified by ICEA, an Italian authority. Villa Lodola supports organic choices, with hair care products nurtured in the soil of Italy, bringing out true beauty.





#### A Premium Organic Brand, Villa Lodola (2)

# Core Product FY2021

#### Villa Lodola Color

With 92% natural ingredients, the product's formulation utilizes the power of plants. It enables consumers to experience the comfort of an organic product across all aspects of hair care, from application, to finish, and continued use.

#### **Consolidated gross sales**

(Unit: million yen)

FY2020	FY2021	Increase/ Decrease	Increase/ Decrease ratio (%)	
827	921	93	11.3	



FY2015 Debut

#### Consolidated Sales by Product Category [Cosmetic Products]

#### **Consolidated Net Sales**

(Unit: million yen)

FY2020	FY2021	Increase/ Decrease	Increase/ Decrease ratio (%)	
360	579	218	60.6	

 Cosmetics sales grew significantly by 60.6% YoY, but fell short of the annual target of 640 million yen due in part to the impact of limited referral activities such as touch-up due to COVID-19. We will promote initiatives among all staff members in salon to expand the market by revitalizing existing salons.

## New Products FY2021

#### Imprea Eyebrow Mascara · Eyebrow Pencil

Mascara for eyebrows with wide variety of color that can be chosen in line with hair color, and pencils for eyebrows that can be drawn smoothly and continue to have a natural finish. (Unit: million yen)

FY2021 target	FY2021	Progress rate (%)	
83	61	74.4	March 1, 2021 Debut

#### A Premium Brand, Imprea

#### Both the number of salons and sales increased, but did not reach the target.

Number of salons (Unit: salons								
FY2020 *	FY2021 *	Increase/ Decrease	Increase/ Decrease ratio (%)					
645	1,104	459	71.2					
Consolidated sales (Unit: million yen)								
FY2020	FY2021	Increase/ Decrease	Increase/ Decrease ratio (%)					
360	579	218	60.6					



#### **Brand concept**

The brand concept of Imprea is "Revolutionize Your Aura with your Professional Stylist". We will provide new beauty value by leveraging Professional Stylists' ability to provide solutions, which is one of the strengths of them.

#### What is Imprea?

Imprea is a salon exclusive brand created through joint research by KOSÉ, which specializes in skin research, and Milbon, which specializes in hair research. We will improve the complexion by establishing a good balance of moisture in the "corner-layer keratin" on the surface of the skin, which holds the key to complexion.

#### "Revolutionize Your Aura with your Professional Stylist"

Through communication that takes advantage of strength as a beautician, we propose impressions that comprehensively capture hair and face through beauticians, and deliver " Change Your Impression " to customers.

\* Calculated based on the past year's shipment results.

#### **Consolidated Statement of Earnings**

Concellidated Chatemant of Comings

<consolidated earnings="" of="" statement=""> (Unit: million yen)</consolidated>								
	FY2020	% to sales	FY2021	% to sales				
Sales	35,725	100.0	41,582	100.0				
Cost of sales	12,339	34.5	14,083	33.9				
Gross profit	23,385	65.5	27,498	66.1				
SG&A expenses	16,990	47.6	19,681	47.3				
Operating income	6,394	17.9	7,817	18.8				
Ordinary income	5,791	16.2	7,158	17.2				
Profit attributable to owners of parent	4,204	11.8	5,109	12.3				

<Breakdown of net sales by product category> (Unit: million ven)

(	U	IIC.	11111	non	yen

	FY2020	FY2021	% to sales	Increase/ Decrease	Increase/ Decrease ratio (%)
Hair care products	21,135	24,466	58.8	3,331	15.8
Hair coloring products	12,594	14,813	35.6	2,219	17.6
Permanent wave products	1,372	1,449	3.5	76	5.6
Cosmetic products	360	579	1.4	218	60.6
Others	262	273	0.7	11	4.3

#### <Major factors for the increase/decrease>

SG&A expenses rose due to higher personnel expenses from an increase in the number of employees and salary increases, and due to an increase in logistics from strong sales increase. Even so, the operating income margin grew significantly due to the reduction of expenses as a result of activity restrictions (events, etc.) imposed in light of COVID-19.

٠

#### **Consolidated Trends in Capital Expenditures and R&D Expenses**

(Unit: million yen)

Category		FY2017	FY2018	FY2019	FY2020	FY2021
Capital expenditures		1,570	1,149	1,605	1,917	4,644
Depreciation and amortization		1,272	1,370	1,453	1,562	1,777
R&D exp.	Amount	1,422	1,479	1,534	1,581	1,741
	% to sales	4.3	4.2	4.2	4.4	4.2

#### FY2021 CAPEX Main Items

- Established Aoyama Sales Office
- Milbon Digital Arena (A virtual space system)
- An online platform for salon education
- Expansion of the Thai Plant
- Construction of China Plant

#### Trends in Fieldpersons (FPs), Market Related Data

#### **Fieldpersons trends (by country)** (Number of FPs / As of January 1, the beginning of the fiscal year (As of December 21 for 2017 and before))

	2017 *1	2018	2019	2020	2021
JAPAN	258	269	279	297	328
	105	111	108	100	102
USA	12	13	13	17	17
MILBON USA, INC.	48	48	50	27	53
CHINA	19	22	21	30	30
Milbon Trading (Shanghai) Co., Ltd.	50	62	70	50	71
KOREA	23	25	30	32	32
Milbon Korea Co., Ltd.	84	82	77	79	106
Others * <sup>2</sup>	33	33	35	38	38
	31	37	39	34	39

Upper column: Number of FPs (persons) Lower column: Sales per FP (million yen)

(As of December 31, 2021) 0 FPs joined in October 2020 no recruitment activities in autumn 31 FPs joined in April 2021, and are currently in OJT on site 9 FPs are joined in October 2021

(The above 40 FPs are not included in the left chart.)

#### Market Related Data (Japan)

	FY2016	Remarks
Number of business establishments (households)	172,304	Bureau economy census of ministry statistics of public management
Number of workers	443,241	
Number of beauty customers (thousand people)	37,023	Statistics Bureau, Ministry of Internal Affairs and Communications: Population statistics as of October 1st of each year Population statistics for females aged 15 to 64

Data in the Ministry of Health, Labour and Welfare's Ministry of Health, Labour and Welfare administrative report, which had been used for the number of salons and beauticians in the "Market Trends," until FY2020 Q1 was judged to differ greatly from the actual situation. Accordingly, the number of business establishments and number of workers are shown in the data from the Economy Census of the Statistics Bureau of the Ministry of Internal Affairs and Communications. The number of workers includes workers other than those with a beautician license.

\*1 Because FY2017 was an irregular accounting period, performance is calculated with adjusted amounts for a 12-month period.

\*2 Thailand, Vietnam, Malaysia, Taiwan, Hong Kong, Turkey, Indonesia, the Philippines, Singapore, Germany and others

#### **Consolidated Net Sales in Japan and Overseas**

(Unit: million yen)

			FY2	020	FY2	021	Increase/	Increase/ Decrease ratio	Changes in Local currency base *1
			Net Sales	% to sales	Net Sales	% to sales	Decrease	(%)	(%)
Consolidated Net Sales		35,725	100.0	41,582	100.0	5,857	16.4	15.1	
	JAPAN		29,880	83.6	33,643	80.9	3,762	12.6	12.6
	Overseas	as	5,844	16.4	7,938	19.1	2,094	35.8	27.9
		USA	464	1.3	905	2.2	440	94.9	89.3
		CHINA	1,528	4.3	2,148	5.2	619	40.5	26.9
		KOREA	2,543	7.1	3,396	8.2	853	33.5	25.1
		Other *2	1,307	3.7	1,487	3.6	180	13.8	12.9

\*1 Figures are the rates of change in real terms on a local currency basis. Current exchange rates of 109.90 yen to the U.S. dollar, 17.10 yen to the Chinese yuan, and 0.0962 yen to the Korean won

\*2 Thailand, Vietnam, Malaysia, Taiwan, Hong Kong, Turkey, Indonesia, the Philippines, Singapore, Germany and others

#### **Consolidated Operating Income in Japan and Overseas**

					(011	ei million yen)		
			FY2020		FY2	.021	Increase/	Increase/ Decrease ratio
			Operating Income	Operating income ratio(%)	Operating Income	Operating income ratio(%)	Decrease	(%)
Consolidated Operating Income		6,394	17.9	7,817	18.8	1,422	22.3	
	JAPAN		5,989	20.0	6,811	20.2	822	13.7
	Overseas		405	6.9	1,006	12.7	600	148.1
		USA	(302)	(65.1)	(561)	(62.0)	(258)	_
		CHINA	292	19.2	449	20.9	156	53.6
		KOREA	645	25.4	1,138	33.5	492	76.4
		Other *	(230)	(17.6)	(20)	(1.4)	209	-

\* Thailand, Vietnam, Malaysia, Taiwan, Hong Kong, Turkey, Indonesia, the Philippines, Singapore, Germany and others

(Unit: million yen)

#### **Outlook of Overseas Subsidiaries (1)**

Figures in the text are based on local currency.

#### USA (Milbon USA)

- As a result of actively expanding the collaboration with distributors, the sales grew significantly by 89.3% YoY. It was up 36.7% compared to 2019, the time prior to the impact of COVID-19.
- Expansion of the touchpoints for Global Milbon has increased our brand recognition, which has also led to the opportunities to introduce the new hair coloring products. Developed exclusively for the European and North American markets, Sophistone is highly praised for its superior finishing features, including shine, texture, and less damage, as well as its less odor and ease of application, and further growth can be expected in the future.
- In 2022, we are planning a full-scale rollout of Sophistone's permanent color, and launch of Global Milbon Premium Position.

19

#### **Outlook of Overseas Subsidiaries (2)**

#### CHINA (Milbon China)

- In China, sales grew steadily, rising 26.9% YoY and 33.5% compared to 2019. However, due to the repeated tightening of regulations imposed as a result of the pandemic, the Company was unable to carry out its activities as expected. This was caused by various factors such as a significant decrease in the number of salon customers, restrictions on travel, and the cancellation of large-scale events.
- In the hair care section, Global Milbon continues to perform well, and the Company plans to launch Premium Position in July 2022.
- For hair coloring products, Ordeve Addicthy was launched in December. The company will respond to the growing demand for color at our successful salons in China through meticulous educational activities.

#### KOREA (Milbon Korea)

- The company actively developed new touchpoints in collaboration with elite sales at distributors nationwide, leading to a 25.1% YoY increase in sales.
- Hair coloring product Ordeve Addicthy continues to be strong, with the contribution of young stylist influencers, widely admired on SNS.
- In the hair care section, sales of Aujua grew steadily due to the success of training the Aujua Sommelier at each salon.

Figures in the text are based on local currency.

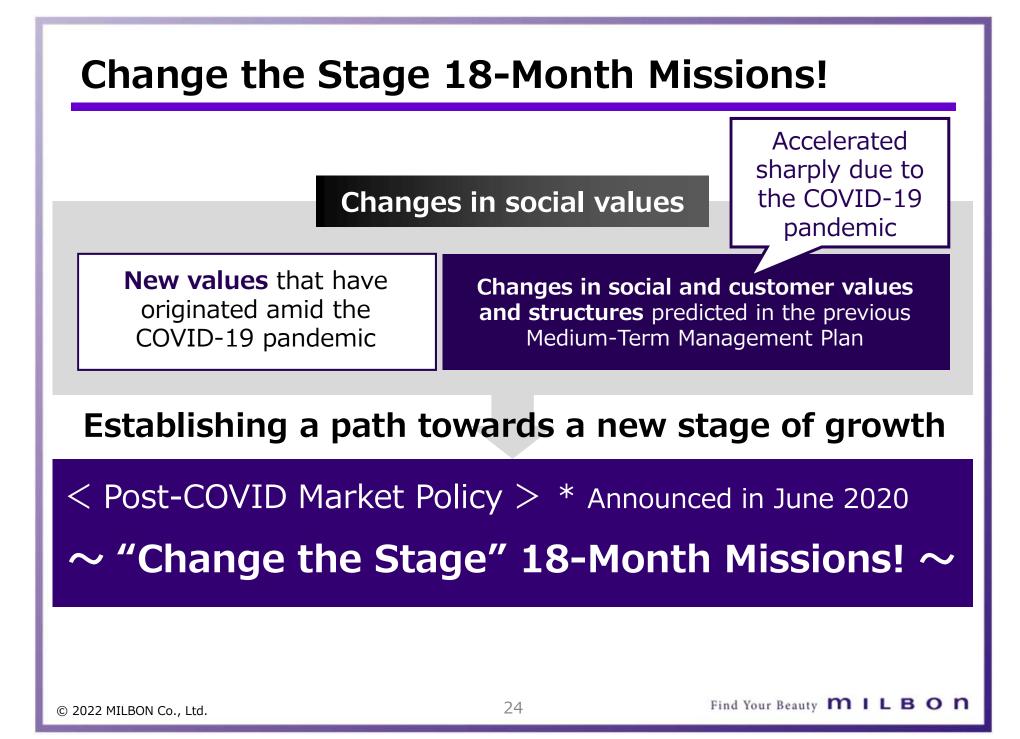
#### <Appendix> Hair Care Brand Positioning Map

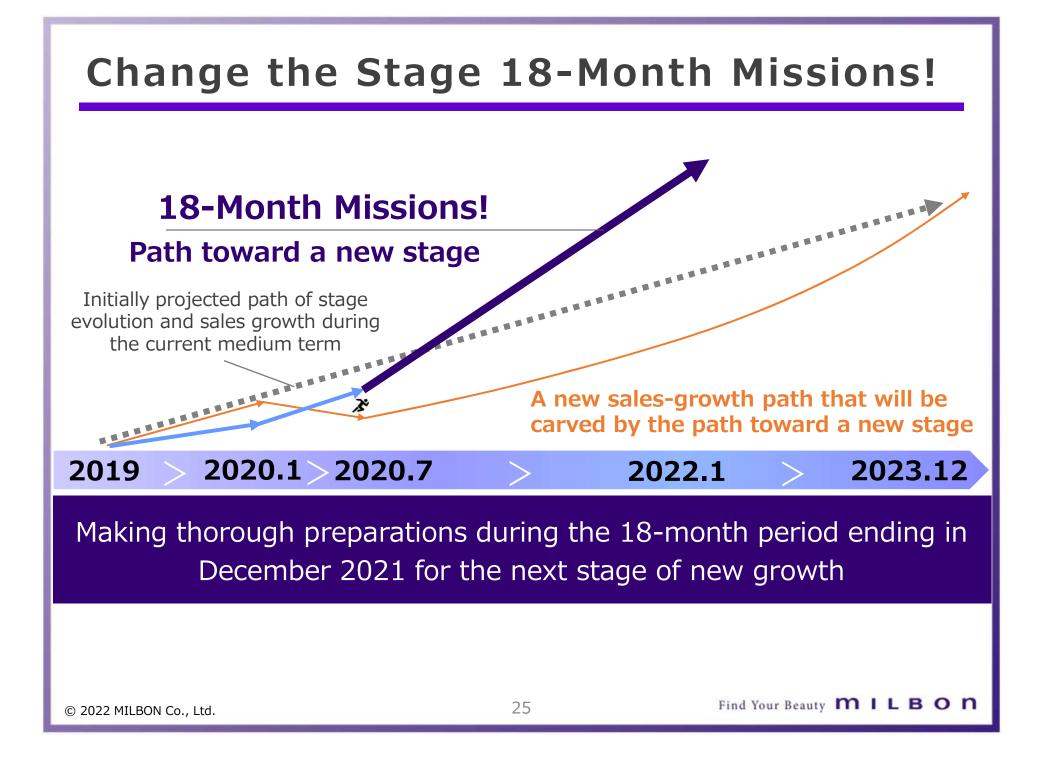


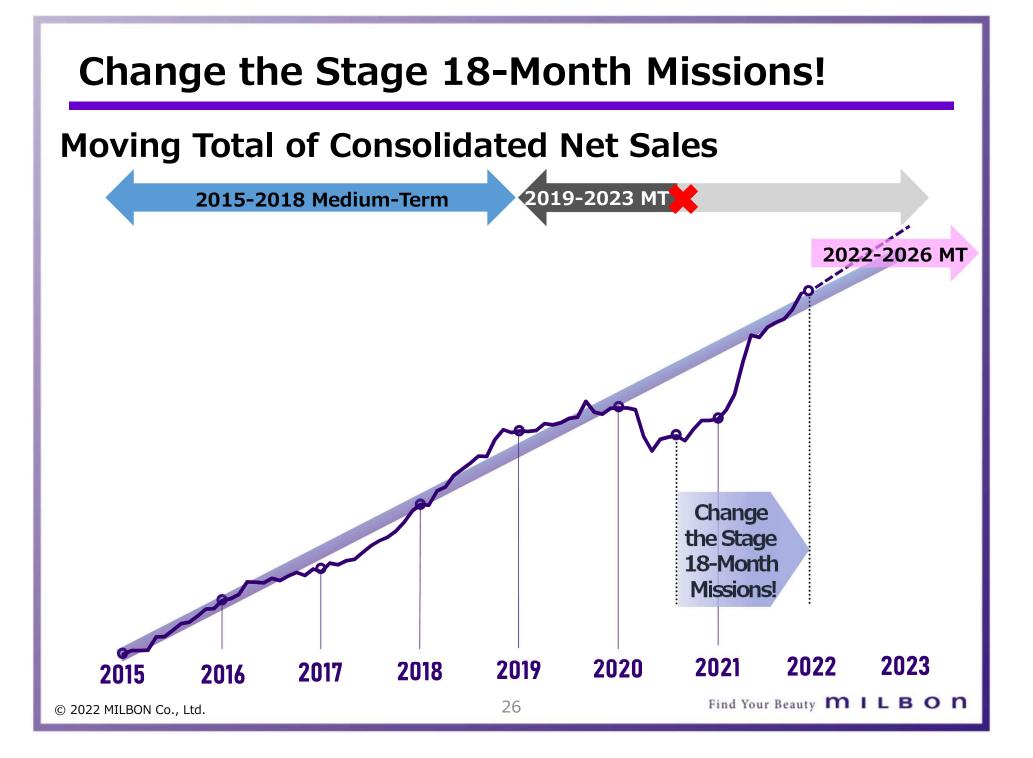
# Milbon Group Medium-Term Management Plan for 2022–2026 New Stage for the Future

## **Ryuji Sato,** Representative Director, President and CEO

## I. An Overview: "Change the Stage" 18-Month Missions!





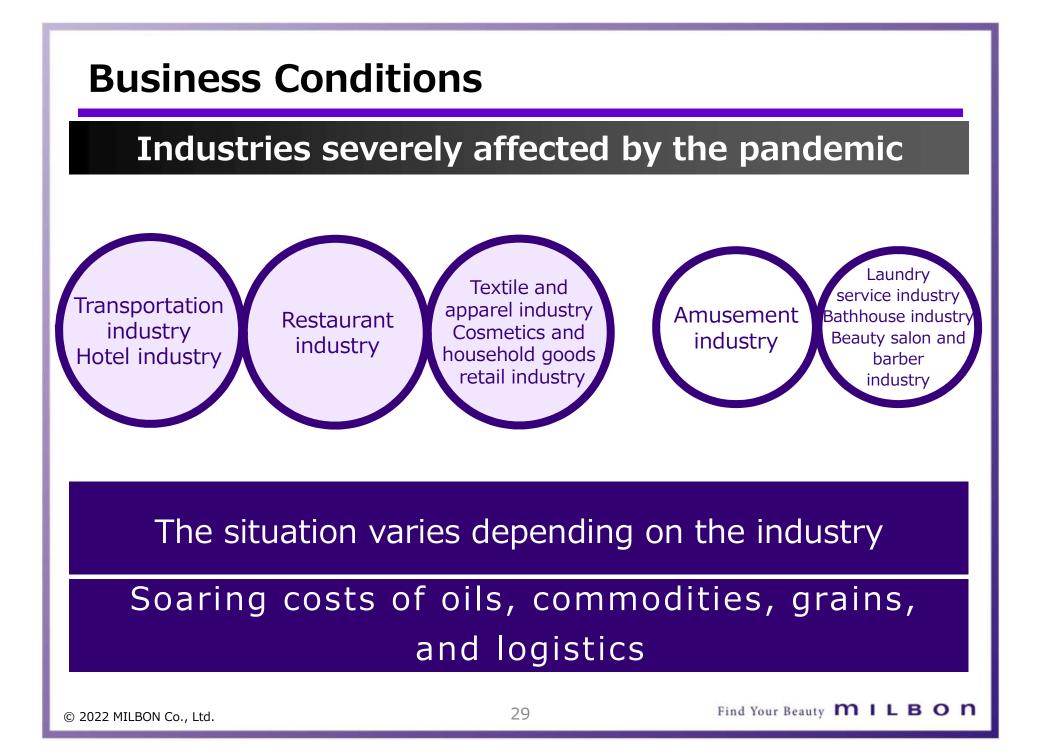


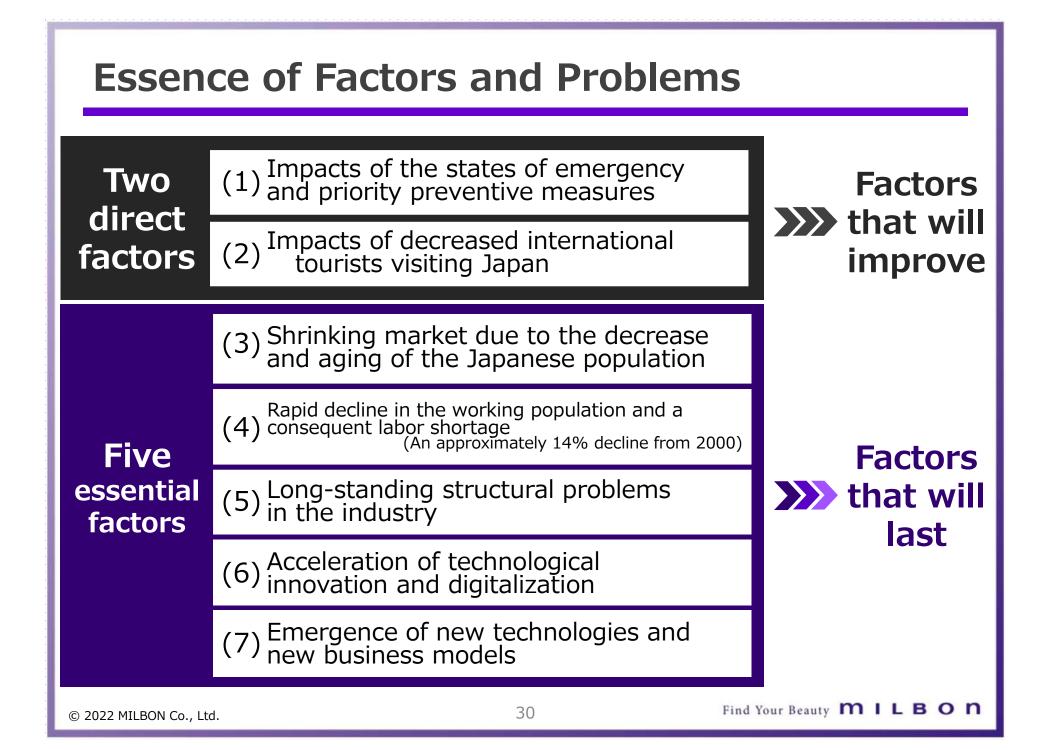
Progress in the Accomplishment of the "Change the Stage" 18-Month Missions!

25 missions to be accomplished in four stages of accelerated evolution during 18 months



# **II**. Structural Changes in the Economy





## **Arrival of the New Normal Era**

## Changes in people's lifestyles and values

- Experience of living amid the COVID-19 pandemic (accelerated trends toward consumption in the vicinity)
- Heightened public awareness of self healthcare (value of a consumer perspective)

## Accelerated digital transformation

☑ Balance between remote digital contacts and in-person contacts (Improvement of man-hour productivity = improvement of salary)

#### Large Fluctuations Due to a Great Reset of the Economy

-			
Ľ	Changes in consumption as a foundation for the economy	Major shift from the consumption of materi to the consumption of value	als
2	Action toward sustainability and carbon neutrality	Heightened public awareness of climate change	
3	Return of an era of elevated geopolitical risks	Shift of the focus of U.SChina conflict from ideology to hegemony, and the possible result thereof: the division of the world into two different worlds (Risks surrounding the Taiwan Strait)	:
4	Changes in cities due to the decrease in the Japanese population	Change of large and medium-sized cities into smar cities, and of small cities into compact cities; accelerated depopulation of already depopulated areas	t
5	Fluctuation of the status of middle-class people	Reduced power of the middle class A product of innovation in digital technology	У
© 2022	MILBON Co., Ltd.	Find Your Beauty <b>MILBC</b>	o n

# Start of Structural Changes from the Economy Coexisting with COVID-19 to the Post-COVID-19 Economy: Summary

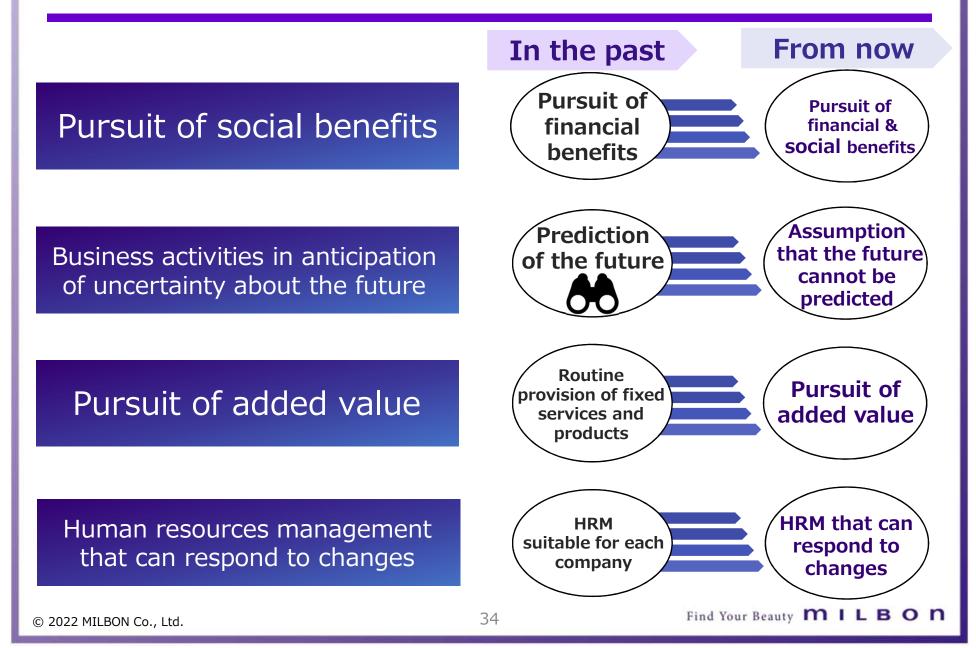


Emergence of a new, unprecedented business environment that revolves around uncertainties about the future



It is said that 2022 will mark <u>a turning point toward the</u> <u>coming decade of the "economy of life", a society and</u> <u>environment unique to humanity</u>

### Four Paradigm Shifts in the Business Environment



## **Five Strategic Actions**

Redefine the direction we	➤ Our essential purpose
	= the essence of the r
should take	and consumers ×our
	strongths

# Improve our cash management capabilities

- Our essential purpose in society
   = the essence of the needs of society and consumers ×our long-developed strengths
- ► Improve our cash management capabilities

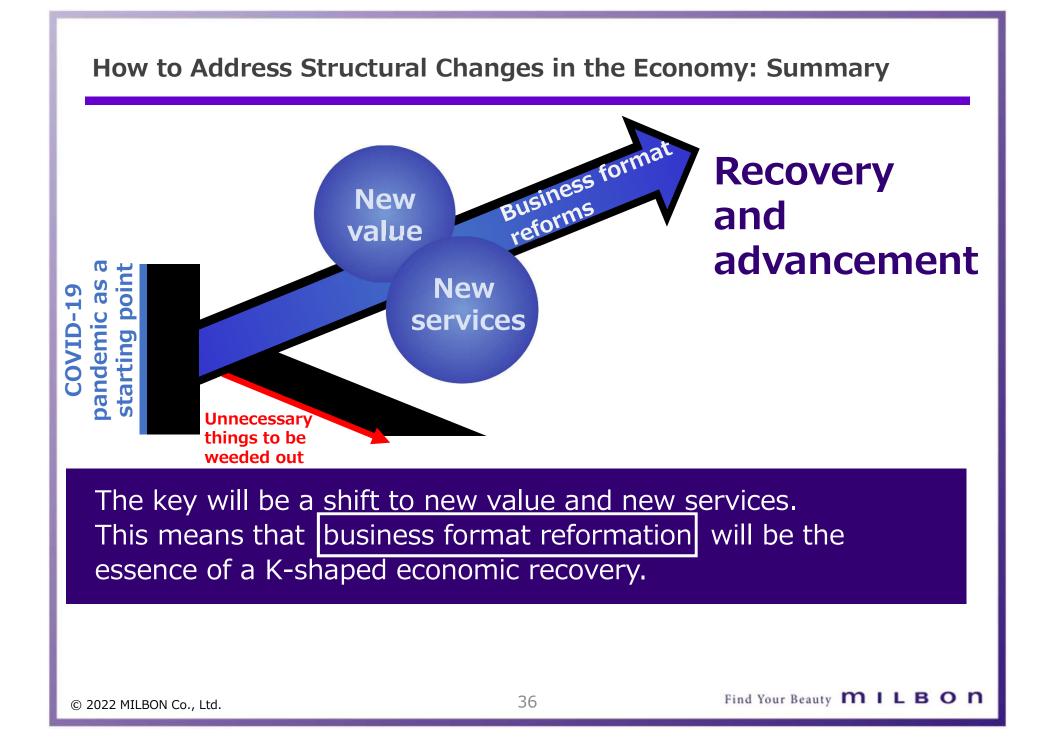
Build better and more enduring relationships with the supply chain

# Increase our ability to construct scenarios

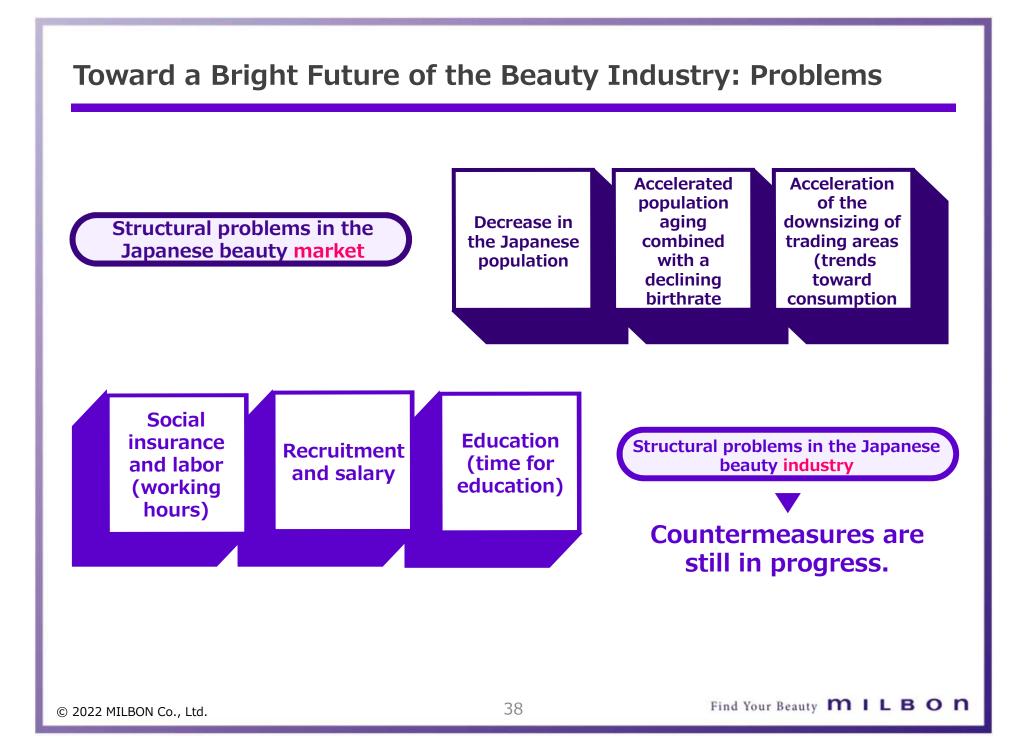
Strengthen our digital foundation for responses to situational changes

Increase employee engagement (their deep involvement in the Company = their love for the Company)

- Prepare for flexible responses to unexpected events
- Pay attention to both risk management and the creation of new value at the same time
- > Strengthen our data foundation (data management)
- Create comprehensive added value from the consumer's perspective
- Build an organizational structure whereby value is created from data
- Set explicit goals for employees to achieve, clearly show what rewards, tangible or intangible, they can earn through their work, and support employees who continue to improve themselves



# Toward a Bright Future of the Beauty Industry





#### Toward a Bright Future of the Beauty Industry: Two Potentials

**1**. Beauty salons' potential

Customer expectations for not only haircare and
 skincare but also healthcare and beauty salons' value as places for shopping

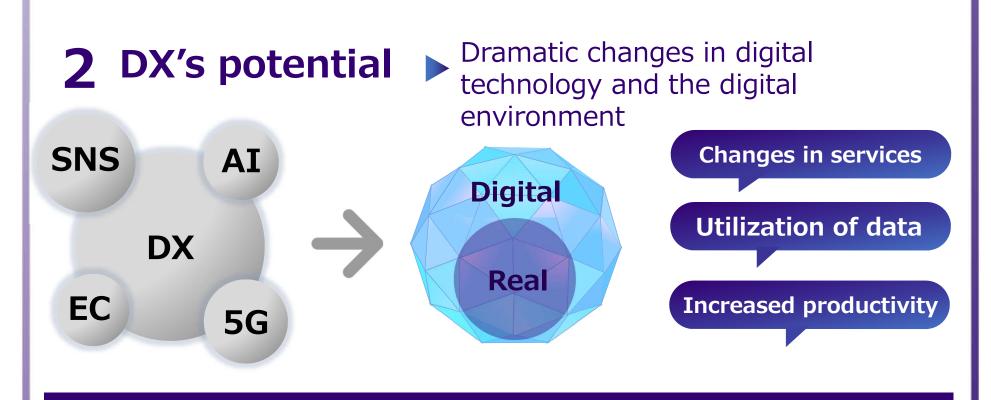
Beyond hair From beauty and health counseling to places for shopping

Taking an advantage of in-person, community-based business, salons have the potential to perform a wider range of functions, from knowledge-based product sales\* and beauty services to healthcare services, by meeting consumer expectations

\*Knowledge-based product sales: Sales that add value to customers' "knowledge" and "expertise".

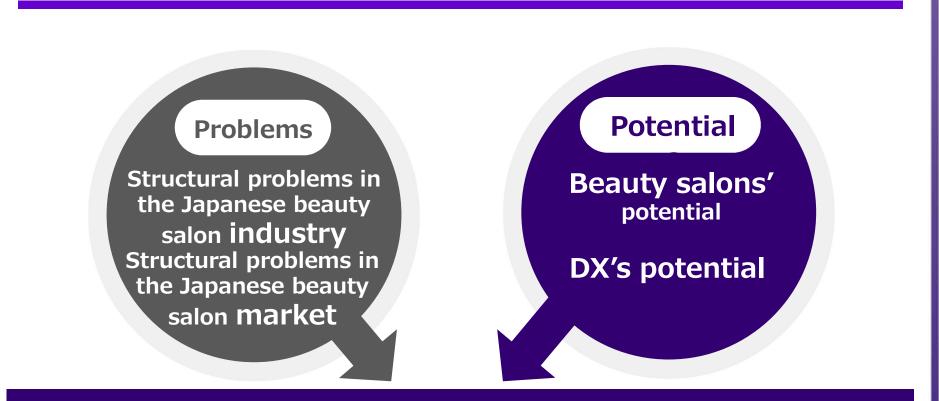
© 2022 MILBON Co., Ltd.

#### Toward a Bright Future of the Beauty Salon Industry: Two Potentials



Potential for DX to help reform existing business formats and create new value by integrating the digital and the real

#### Toward a Bright Future of the Beauty Salon Industry: Summary



The current condition of beauty salons should be reformed to match the new era by strengthening the business foundation.

## Medium-Term Management Plan:New Stage for the Future

## **Medium-Term Milestone**

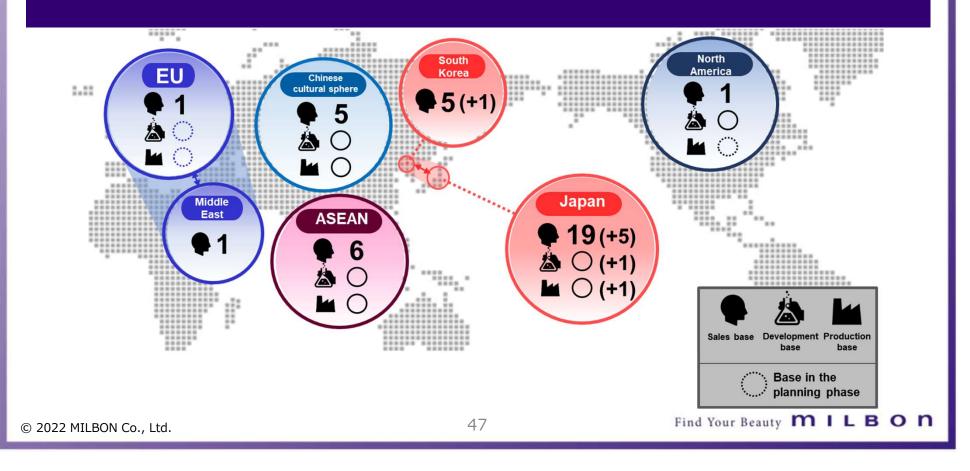
# We aim to become the leading <u>manufacturer in Asia</u> and top 5 in the <u>world</u> by elevating the value of industry professionals in the eyes of consumers and society at large.

2026 Medium-Term Sales / Operating Income Target			
Sales Target	<b>Operating Income Target</b>		
Consolidated sales target <b>¥58.0 bn</b> (CAGR 7.3%) <product shipment<br="">value: ¥64.0 bn&gt;</product>	Consolidated operating income target <b>¥10.8 bn</b> ( Operating margin: 18.6%)		
• Domestic sales target: ¥43.7 bn • Domestic share (on a net sales basis): 19.2%	Domestic operating income target: ¥8.2 bn		
• Overseas sales target: ¥14.3 bn • Overseas sales ratio: 24.7 %	Overseas operating income target: ¥2.6 bn		
© 2022 MILBON Co., Ltd. 4	5 Find Your Beauty <b>MILBON</b>		

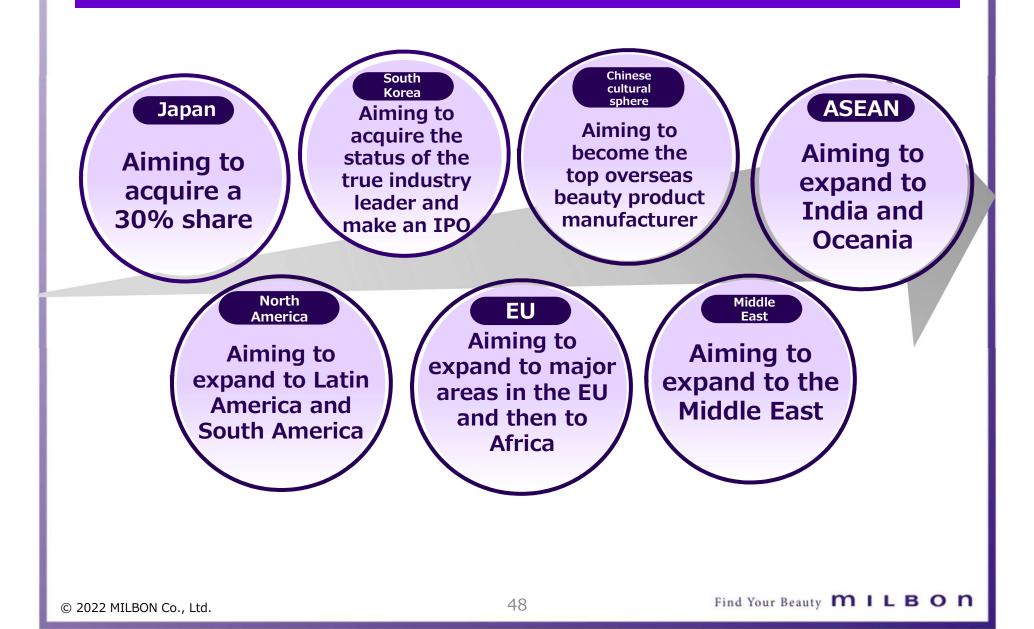
# Long-Term Global Strategy 7 Regions

#### Seven Regions Making Up the Overall Global Market: Promotion of Local Production for the Local Market

We divide the overall global market into seven regions, and build regional structures for development and production to respond appropriately to diversity in hair quality, culture and values, and contribute to the local beauty industry across the globe.



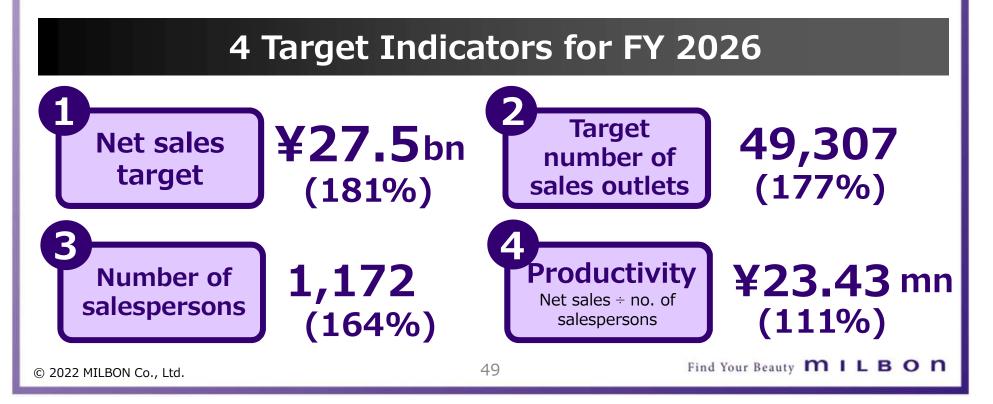
#### Long-term Expansion of the Seven Regions in the Global Market



## **Specific Measures: Distributor Strategy**

We will establish a global organizational system and expand our overseas business to achieve the target of doubling our sales in overseas markets.

We will share the regional Medium-Term Management Plan with local distributors, and strengthen our system for collaboration by managing and sharing progress toward the four targets.



#### **Specific Strategies for Overseas Markets**

#### 4 Target Indicators for FY 2026

	North America	China	Korea	Others	Overseas Total (Growth Rate)
①Sale-out target (million yen)	2,576	6,181	12,700	6,005	27,500
②Number of contacts	12,000	7,030	17,379	12,898	49,300 salons
③Number of sales agents	250	153	470	299	1,172 people
<pre>④Productivity * (million yen)</pre>	10	40	27	20	23
* Sale-out/Number of contacts					
© 2022 MILBON Co., Ltd.		5	50	Find Your Beau	ту <b>МІСВО П</b>

Specific Measures: Global Product Development, Production, Logistics

Establishment of a global product development, production, and logistics system ~Establishing "Made by Milbon"~



#### **Product Development**

•Build a product development system that contributes to the development of each region through collaboration with our Central Research Institute (Japan) and overseas R&D (US/China/Thailand)

•Promotion of local planning and development system

·Establishment of Innovation Center



## Production & Logistics

•Strengthen production and shipment systems for local production and local consumption suitable for the region

•Structure and Expansion of the Yumegaoka Plant as the Mother Plant

•Restructuring the global logistics system to realize the " two-week delivery " plan

Establishment of Technical Center

© 2022 MILBON Co., Ltd.

51

## **Global Strategy - Group Human Resources-**

Basic Policy on Human Resources Strategy: Each employee becomes a driving force of Milbon

As part of Milbon's sustainable growth, we will foster a corporate culture that enables every employee to continue to work with a spirit of independence and a feeling of satisfaction.



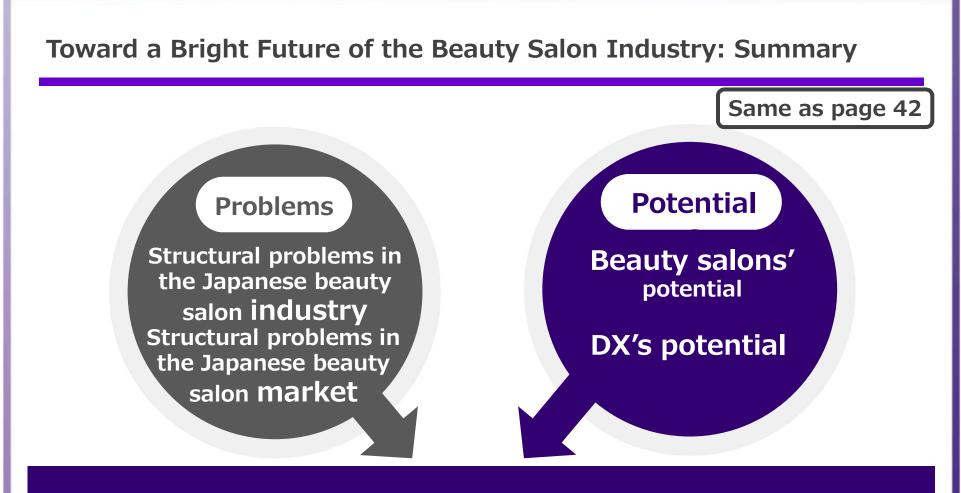
Develop global human resources

•Introduce engagement indicators to foster a corporate culture that allows employees to continue working

•Develop leaders who can respond promptly to changes

• Training Center (to be relocated to the Kanto region)

© 2022 MILBON Co., Ltd.

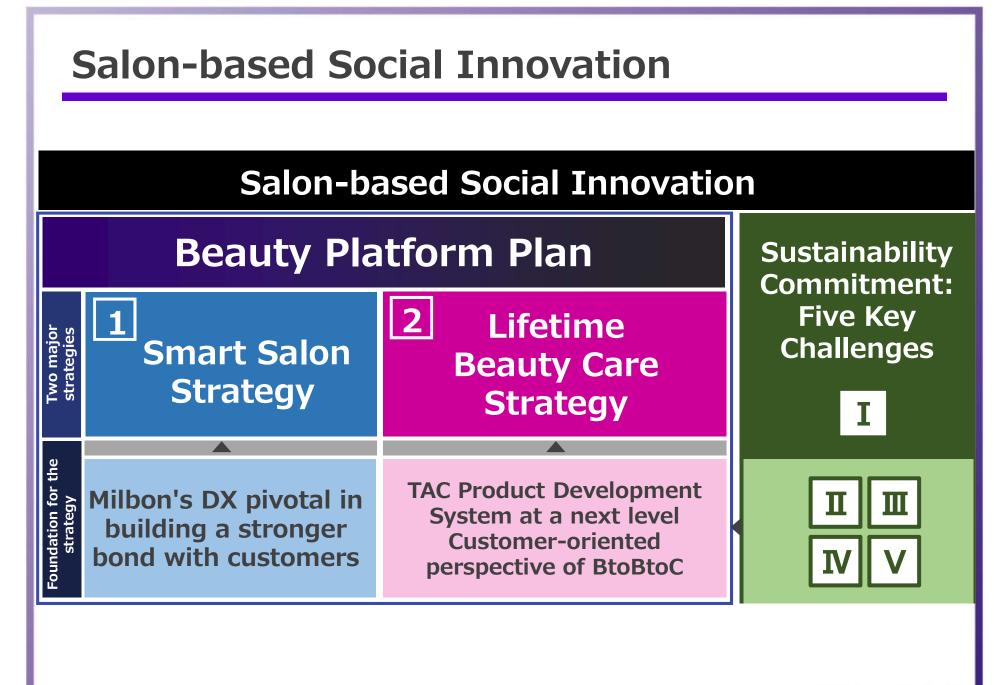


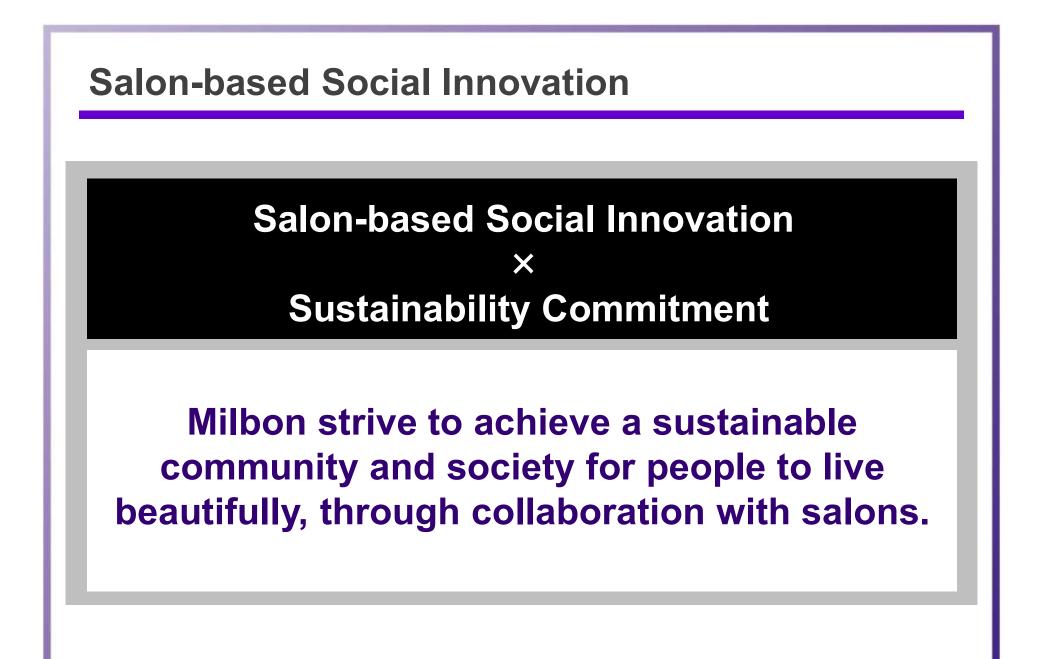
The current condition of beauty salons should be reformed to match the new era by strengthening the business foundation.

## Reformation: Realizing the New Form of Hair Salons Salon-based Social Innovation

## **Salon-based Social Innovation**

Beauty Platform Plan to pioneer new functions of beauty salons in the eyes of consumers and society at large. (= Salon-based Social Innovation)





## **Smart Salon Strategy**

The new form of salons characterized by the customer experience with the fusion of digital and reality

X



Development of knowledge-based product sales software

Knowledge-based product sales Management Method
 Knowledge-based product sales Education System

Real

Development of salons as places for customers to experience all kinds of beauty services

We will create an exciting future for the knowledge-based product sales business by providing customers with stress-free and seamless experiences from a consumer perspective, and building an innovative business model for salon-exclusive product sales.

## **Smart Salon Strategy**

Business project through collaboration with salons that aspire innovation of their functions

## PHASE1 Development of flagship Smart Salons

Develop model salons in iconic spots in commercial areas in collaboration with the salons

Positioned as salons where new customer experiences will be verified and created

PHASE2 Expansion to major cities throughout Japan

#### Open approximately 500 to 1,000 Smart Salons in 100 cities

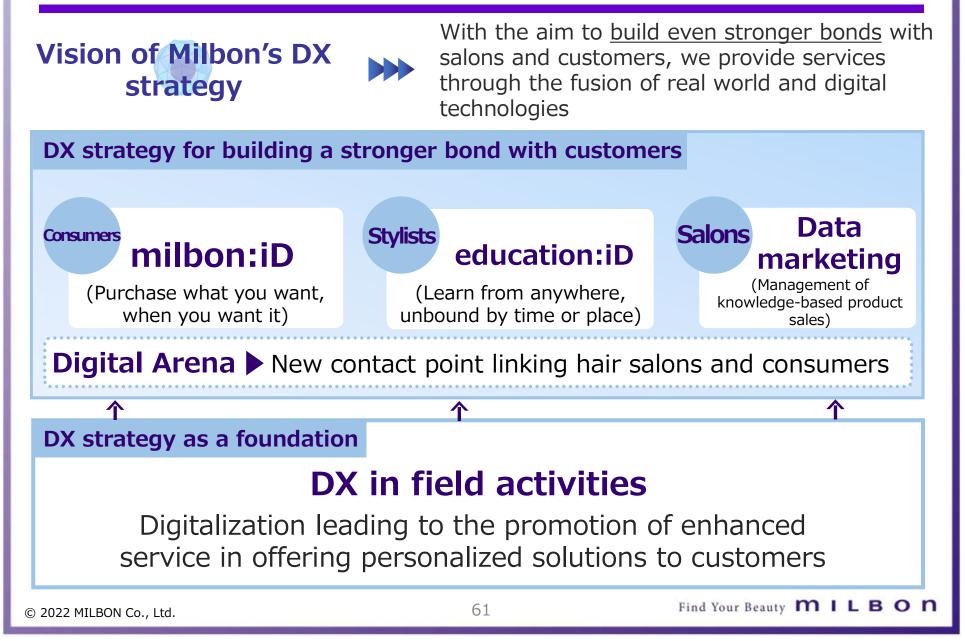
Application of the Milbon Knowledge-based product sales Management Method

We will develop spots for beauty experiences of a new era by collaborating with the partner salons to provide special customer experiences.

## **Smart Salon Strategy**

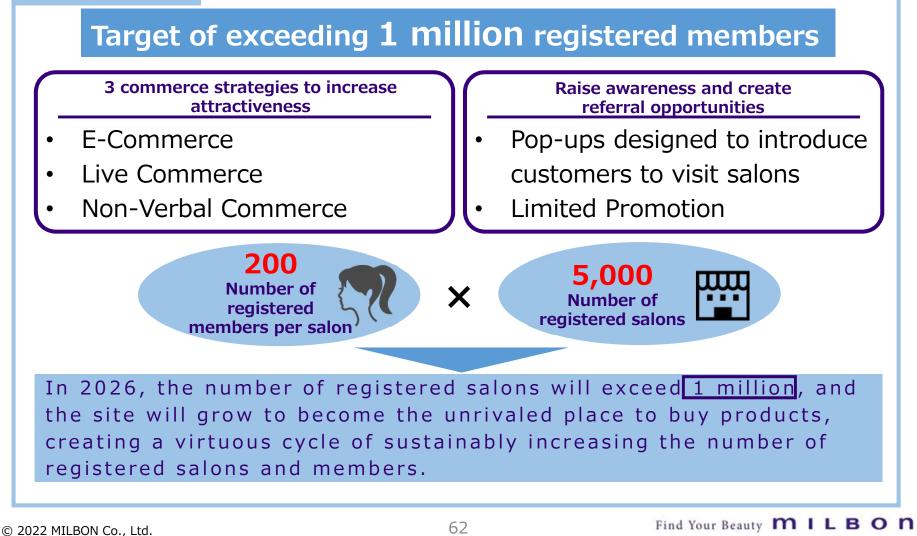


## Milbon's Digital Transformation

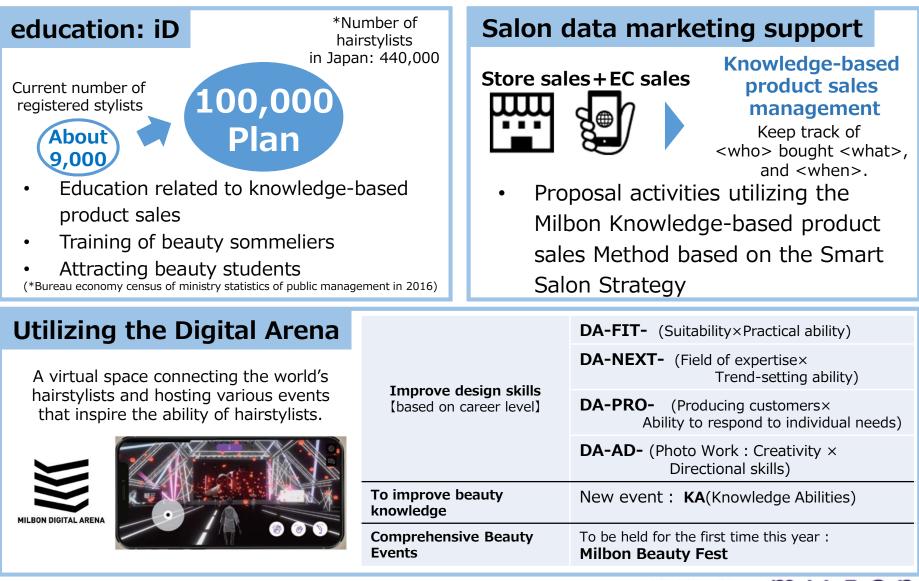


#### DX Strategy for Building a Stronger Bond with Customers

#### milbon:iD



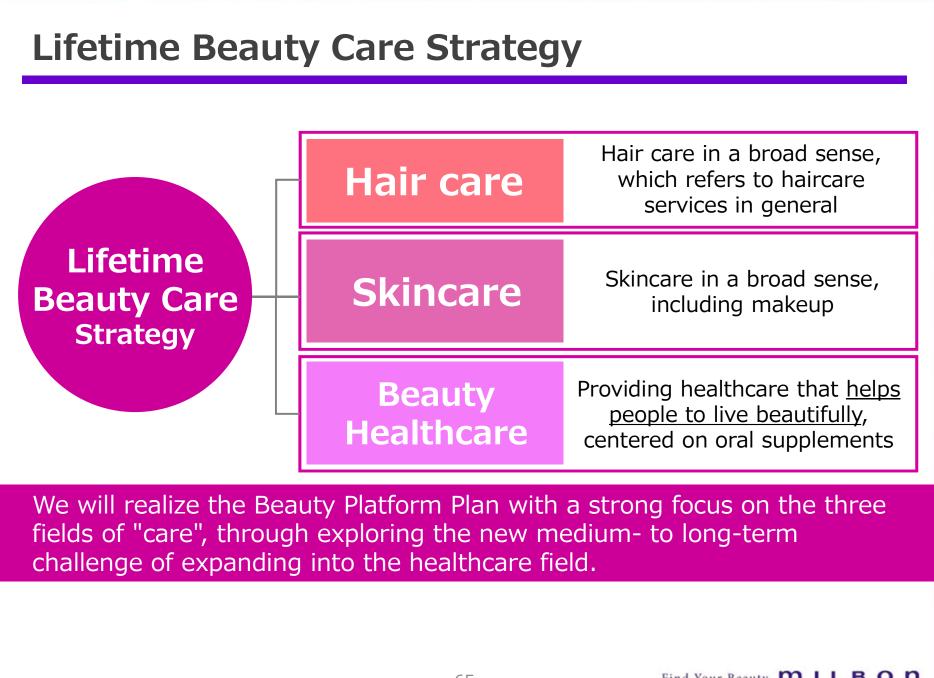
#### DX Strategy for Building a Stronger Bond with Customers



© 2022 MILBON Co., Ltd.

Find Your Beauty MILBON

DX Strategy as a Foundation		
DX in Field Activities		
Support FP's various indirect operations with DX		
Improvement of various sales data management		
Sales-related data       Sales promotion-related data             Sales-related data       Sales promotion-related data             Sales-related data       Sales promotion-related data		
By enhancing productivity of field activities, we aim to further pursue our strength to offer personalized solutions to each salon.		
© 2022 MILBON Co., Ltd. 64 Find Your Beauty MILBON		



## Lifetime Beauty Care Strategy



We will strengthen the haircare and hair coloring portfolios (by maintaining the solid haircare business and increasing the market share of hair color).

## Lifetime Beauty Care Strategy



We aim to become the No. 1 company in the beauty industry in 2026 and make the cosmetics business our second pillar.

## Lifetime Beauty Care Strategy

Beauty Healthcare	Providing healthcare that helps people to live beautifully, centered on oral supplements
Kao Corporation	<ul> <li>O Providing accurate healthcare services based on sebum RNA testing</li> <li>O Leveraging vast knowledge and evidence</li> </ul>
<b>5-ALA</b>	<ul> <li>O Development of 5-ALA supplements</li> <li>O Provide support for skincare, immune system, prevention of infectious diseases, and stimulation of hair growth.</li> </ul>

We will develop oral "beauty healthcare" supplements for sale at salons.

#### **Evolution of the TAC Product Development System for BtoBtoC**

product sales	ercentage of haircare and cosmetics $4\% (2000) \rightarrow 60.2\% (2020)$	Knowledge-based sales product have been becoming the business core.
Definition of "C" in the development system	<development for<br="" model="">business-use products&gt; "C" for "cosmeticians" &gt; Discovery of successful cosmeticians' techniques and know-how</development>	<development for<br="" model="">knowledge-based sales product &gt; "C" for "consumers" &gt; Creation of successful techniques and know-how together with cosmeticians</development>

"C" in TAC product development is defined as "C" for both "cosmeticians" and "consumers." We will evolve the customer-oriented TAC Product Development System for BtoBtoC from a consumer perspective.

## **Specific Measures for the Japanese Market**

#### [Salon Strategy] (Share Prioritization Policy)

#### Three layers of the expected beauty market and field activities

	Percentage of total	Examples of similar salons	Suitable sales activities
Large salon chain with 301 or more staffs	5% or lower	10%	
Medium- sized salons in a broad sense with 3 to 300 staffs	35%	60%	Layer where field activities are effective (the core of our share)
Privately- run or family- run salons with one or two staffs	60%	30%	
© 2022 MILBON Co., Ltd.	70		Find Your Beauty <b>MILBON</b>

## **Specific Measures for the Japanese Market**

## **Distributor Strategy**

Prioritization Policy (Allocation of Resources through New Priority Categories)

### **Start of FP Unit Activities**

•Place units in line with the distributor strategy

- •Enhance education activities for salons
- Establish Education Promotion Office at each branch
- Operate an early training program for new FSEs



Field Salon Educator



### **Development of studio bases**

- <u>Satellite Studios</u> (Chiba / Fujisawa / Nara) ●
- •New locations (Osaka Umeda / Kagoshima)
- •Relocated locations (Fukuoka/ Kanazawa / Kobe / Saitama)

Open <u>satellite studios</u> that match the market and activities in metropolitan area = Tokyo metropolitan area/Kansai area

© 2022 MILBON Co., Ltd.

**Field Cosmetics Educator** 



## <Basic Guideline for Sustainability>

# We are committed to achieving a sustainable society through our collaboration with haircare professionals.

## **Sustainability Commitment: Five Key Challenges**

Most important challenge in the beauty salon market: "Creating Communities of Beauty and Soul"

Realize spiritual richness through beauty

From the development of hair stylists who can build close relationships with customers to the creation of sustainable local communities

Target 1: Achieving one million milbon: iD registered members

- Target 2: Training lifetime beauty partners Educating a total of 335,000 people every year and attracting 100,000 education:iD members
- Target 3: Opening Smart Salons (using the Milbon Knowledge-based product sales Method) in 100 cities across Japan

## **Sustainability Commitment: Five Key Challenges**

#### Achieving both sustainable business growth and solving social issues

Πİ

Promote recycling in manufacturing and consumption activities

Carbon neutrality as a countermeasure against the climate change crisis

Target 1: Building a carbon-neutral production system by 2030 Target 2: Reducing the use of plastics (per unit net sales) by 30% by 2030

#### **Practice people-friendly procurement**

Establishment of a fair supply chain (responsible material procurement)

- Target 1: Increasing our use of palm oil certified by the Roundtable on Sustainable Palm Oil (RSPO) to 100% (for new products and products with changed formulas)
- Target 2: Reducing the number of human rights violation cases to as close to zero as possible through human rights due diligence

## **Sustainability Commitment: Five Key Challenges**

#### Building a foundation for the Company's sustainable business growth

IV

Construct a fair and flexible management structure

A fair and flexible management structure

Indicator 1: Outside directors accounting for one-third or more of the Board members Indicator 2: Appointing women as directors and executive officers

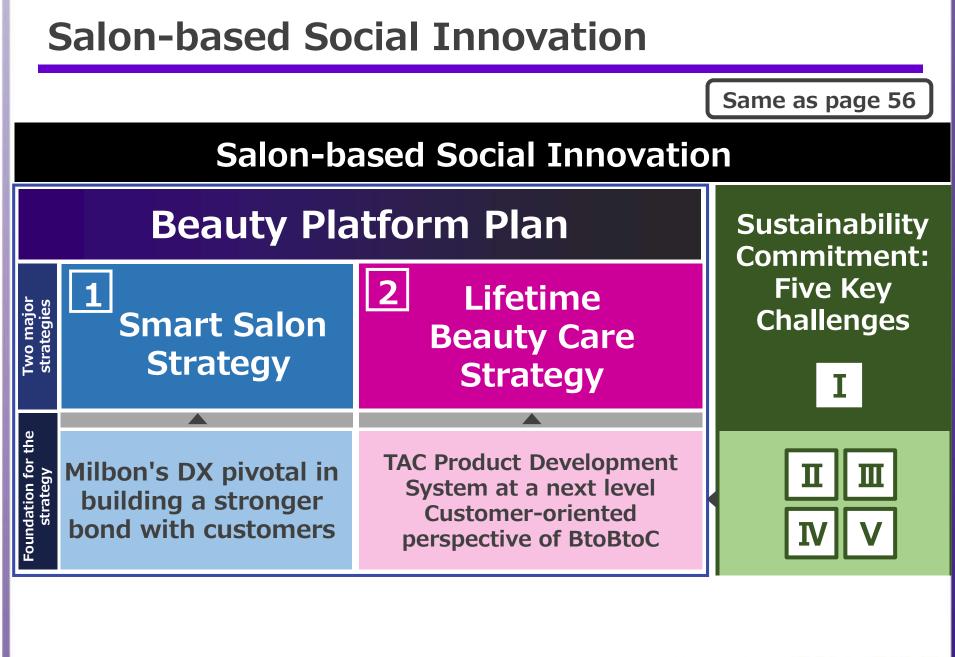
Realize work environments with enhanced job satisfaction

Establishment of a personnel system that enables diverse working styles

Indicator 1: Turnover rate of 6% among young employees (from new graduates to thirdyear employees) [2030]

Indicator 2: 80% of paid-leave days taken [2030]

Indicator 3: Indicator in the employee engagement survey (on pride and job satisfaction)



# **New Medium-Term Financial Targets & Targets** for Fiscal Year 2022

# **NOTE : Addition of Sales Deduction Items**

Previously, sales discounts for cash-settled customers were treated as <u>financial expenses (non-operating expenses</u>) from the viewpoint of materiality. However, in light of recent interest rate conditions, such expenses will be treated in the same manner as rebates, and <u>from Fiscal Year 2022</u>, they will be deducted from <u>sales</u>.

Figures labeled <u>"Fiscal Year 2021 Reference\*"</u> in the subsequent briefing materials for comparison with future fiscal years <u>are</u> <u>calculated as sales in Fiscal Year 2021 after deducting sales</u> <u>discounts</u>, and differ from actual financial results.

# **Medium-Term Financial Targets**

		2021 ments*			Increase/ Decrease	CAGR	FY2021	
(Unit: million yen)	Results	% total sales	Target	% total sales	over mid- term plan	(%)	Results	% total sales
Net sales	40,849	100.0	58,000	100.0	7.3	100.0	41,582	100.0
Domestic	32,938	80.6	43,700	75.3	5.8	80.6	33,643	80.9
Overseas	7,910	19.4	14,300	24.7	12.6	19.4	7,938	19.1
Gross profit	26,765	65.5	38,160	65.8	7.4	65.5	27,498	66.1
SG & A expenses	19,681	48.2	27,360	47.2	6.8	48.2	19,681	47.3
Operating income	7,084	17.3	10,800	18.6	8.8	17.3	7,817	18.8
Ordinary income	7,158	17.5	10,810	18.6	8.6	17.5	7,158	17.2
Profit	5,109	12.5	7,670	13.2	8.5	12.5	5,109	12.3

(\*As in Fiscal Year 2022, the amount after deducting sales discounts)

## Medium-term Financial Targets -Sales Targets by Country-

#### Consolidated Net Sales in Japan and Overseas

(\*As in Fiscal Year 2022, the amount after deducting sales discounts)

(Un	it: million yen)	FY2021 Adjustments*	FY2026 Target	CAGR (%)	Forex rates FY2021 (Unit: yen)	Forex rates FY2026 (Unit: yen)	FY2021 Results
Japan		32,938	43,700	5.8	-	-	33,643
Overseas		7,910	14,300	12.6	-	-	7,938
	USA	905	1,850	15.4	USD 109.9	112.0	905
	CHINA	2,148	4,740	17.1	CNY 17.1	17.0	2,148
	KOREA	3,368	5,200	9.1	KRW 0.0962	0.0930	3,396
	OTHER	1,487	2,510	11.0	-	-	1,487

#### Consolidated Operating Income in Japan and Overseas

(\*As in Fiscal Year 2022, the amount after deducting sales discounts)

L B O N

		FY2021 Ad	ljustments*	FY2026	5 Target	CAGR	FY2021		
	(Unit: million yen)		Operating Income Adjustments*	Operating income ratio(%)	Operating Income Target	Operating income ratio (%)	(%)	Results	
	Japan		6,106	18.5	8,200	18.8	6.1	6,811	
	Overseas		977	12.4	2,600	18.2	21.6	1,006	
		USA	(561)	(62.0)	(64)	(3.5)	(35.1)	(561)	
		CHINA	449	20.9	1,084	22.9	19.2	449	
		KOREA	1,109	32.9	1,528	29.4	6.6	1,138	
		OTHER	(20)	(1.4)	51	2.1	(220.4)	(20)	
(	© 2022 MILBON Co., Ltd. 80 Find Your Beauty MI								I

# **Medium-Term Financial Strategy**

	Initial plan: previous medium-term (2019-2023) : 5 years	Results: previous medium-term&18 month missions (2019-2021) : 3 years	Target: new mid-term (2022-2026) : 5 years
営業CF	Over 26 billion yen	17.7 billion yen	Over 44 billion yen
Use:	12 billion yen	8.2 billion yen	23 billion yen
Capital Investment	Establishment of integrated education center in Aoyama	$\Rightarrow$ (Considering where to relocate the training center in Kanto region.)	
	Establishment of new bases	⇒ Matsuyama、Niigata、Aoyama、Korea ( Gwangju、Gangbuk)	
	Relocation and expansion of existing bases	-	
	Expansion of Thai Plant	⇒Expansion in 2021	See next page for details
	Launch of cosmetic business	⇒Launch of IMPREA in 2019	See next page for details
	Creation of Villa Lodola division as business company	$\Rightarrow$ (Continued consideration)	
	System investments	⇒Digital investment(Digital Arena, milbon:iD, etc.)	
	Establishing a system to supply products to China	⇒China Plant construction(Scheduled to start operation in 2022)	
Return to Shareholders	10 billion yen	5.9 billion yen	16 billion yen
	Stable dividend payout ratio target of 40%	Dividend payout ratio FY2019 40.6% FY2020 43.3% FY2021 42.6%	Stable and continuous <u>dividend payout</u> ratio target of <u>50%</u>
Maintain financial base	4 billion yen	3.6 billion yen	5 billion yen
Cash Position			
		FY2021 13.3 billion yen	18.3 billion yen
ROE		FY2019 13.1% FY2020 11.6%	
		FY2020 11.0% FY2021 13.4%	13.9%
ROIC		FY2021 12.9%	13.6%
		112021 12.970	13.070

© 2022 MILBON Co., Ltd.

81

Find Your Beauty MILBON

# Medium-term Capital Expenditures

New Medium-Te	erm Cap	oital Expenditure Plan (2022-2026): 5 Unit: b	Years
Sales Offices, Studios	1.9	Japan (11 locations)	1.8
		Overseas (5 locations)	0.1
Production system		Yumegaoka Plant(Machinery and equipment circulation equipment investment, implementation)	3.8
		Yumegaoka Plant(Expansion of production system, new building)	4.0
	9.8	Yumegaoka Plant(closed-loop manufacturing system, solar panels)	0.2
		Technical Center	1.4
		Overseas Plants(Thailand, China)	0.4
Training		Training Center (Land)	2.0
	4.8	Training Center (Buildings and structures)	2.5
		Innovation Center (Buildings and structures)	0.3
Digital		milbon:iD	0.4
		education:iD	0.3
		Digital Arena	0.4
	1.7	Smart Salon(Store development)	0.3
		Smart Salon(Digital marketing)	0.2
		DX in field activities	0.1
Others	4.8	Updating core systems /internal infrastructure, research equipment, etc.	4.8
Total	23.0		
		82 Find Your Beauty	MILI

© 2022 MILBON Co., Ltd.

### Consolidated Targets for Fiscal Year 2022 (Income Statement)

## ■ Consolidated Statement of Earnings (\*As in Fiscal Year 2022, the amount after deducting sales discounts)

	FY2021	FY2021 Reference	FY2022	FY2022	Increase /	Increase /	FY2021	FY2021
(Unit: million yen)	Adjustments*	% total sales	Target	% total sales	Decrease	Decrease ratio(%)	Results	% total sales
Net sales	40,849	100.0	43,900	100.0	3,050	7.5	41,582	100.0
Domestic	32,938	80.6	35,150	80.1	2,211	6.7	33,643	80.9
Overseas	7,910	19.4	8,750	19.9	839	10.6	7,938	19.1
Gross profit	26,765	65.5	29,140	66.4	2,374	8.9	27,498	66.1
SG& A expenses	19,681	48.2	21,590	49.2	1,908	9.7	19,681	47.3
Operating income	7,084	17.3	7,550	17.2	465	6.6	7,817	18.8
Ordinary income	7,158	17.5	7,410	16.9	251	3.5	7,158	17.2
Profit attributable to owners of parent	5,109	12.5	5,230	11.9	120	2.4	5,109	12.3

## **Consolidated Targets for Fiscal Year 2022** (Sales and Operating Income by Country)

Consolidated Net Sales in Japan and Overseas (*As in Fiscal Year 2022, after deducting sales disco									
	(Unit	: million yen)	FY2021 Adjustments*	FY2022 Target	Increase / Decrease	Increase / Decrease ratio (%)	FY2021	Forex rates FY2022 (Unit : yen)	FY2021 Results
	Japan		32,938	35,150	2,211	6.7	-	-	33,643
	Overseas		7,910	8,750	839	10.6	-	-	7,938
		USA	905	1,052	146	16.2	USD 109.9	112.0	905
		CHINA	2,148	2,487	338	15.8	CNY 17.1	17.0	2,148
		KOREA	3,368	3,604	235	7.0	KRW 0.0962	0.0930	3,396
		OTHER	1,487	1,607	119	8.0	-	-	1,487

## Consolidated Operating Income in Japan and Overseas (\*As in Fiscal Year 2022, the amount after deducting sales discounts)

			FY20	FY2021		FY2022 Target		Increase /	FY2021	
	(Uni	t: million yen)	Operating Income Adjustments*	Operating income ratio(%)	Operating Income Target	Operating income ratio(%)	Increase / Decrease	Decrease ratio (%)	Results	
	Japan		6,106	18.5	6,706	19.1	600	9.8	6,811	
	Overseas		977	12.4	843	9.6	(134)	(13.8)	1,006	
		USA	(561)	(62.0)	(260)	(24.7)	301	-	(561)	
		CHINA	449	20.9	206	8.3	(243)	(54.2)	449	
		KOREA	1,109	32.9	1,055	29.3	(53)	(4.8)	1,138	
		OTHER	(20)	(1.4)	(158)	(9.9)	(138)	_	(20)	
) 2	2022 MILBON (	Co., Ltd.			84	1		Find Your B	eauty m I	<b>L В О П</b>

(C)

## Consolidated Targets for Fiscal Year 2022 (Sales/Premium Brands by Segment)

## ■ Reference: Net Sales by Product Category (Consolidated Net Sales)

(Unit : million yen)	FY2021 Adjustments*	FY2022 Target	Increase / Decrease	Increase / Decrease ratio (%)	FY2021 Results
Hair care products	24,029	25,570	1,540	6.4	24,466
Hair coloring products	14,549	15,570	1,020	7.0	14,813
Permanent wave products	1,424	1,510	85	6.0	1,449
Cosmetic products	579	900	320	55.3	579
Others	266	350	83	31.2	273

(\*As in Fiscal Year 2022, the amount after deducting sales discounts)

### Premium Brand Sales (consolidated Gross Sales), number of salons

(Unit : m	illion yen)	FY2021	FY2022 target	Increase / Decrease	Increase / Decrease ratio (%)
A	Sales	9,700	11,195	1,494	15.4
Aujua –	Number of salons (salons)	4,946	5,790	844	17.1
	Sales	4,082	5,781	1,698	41.6
milbon	Number of salons Domestic (salons)	6,821	7,680	859	12.6
	Number of salons Overseas (salons)	7,754	9,890	2,136	27.5
Villa	Sales	1,222	1,360	137	11.2
Lodola	Number of salons (salons)	11,317	12,800	1,483	13.1
© 2022 MILBON	l Co., Ltd.	85		Find Your Beauty	тівоп

# **Capital Expenditures in Fiscal Year 2022**

## Capital expenditures, Depreciation and R&D expenses

Classi	fication	FY 2021	FY 2022 Planned
Capital expenditures		4,644	5,080
Depreciation a amortization	and	1,777	2,296
R&D exp.	Amount	1,741	1,874
	% to sales	4.2%	4.3%

## FY 2022 CAPEX Main Items

 $\bigcirc$ 

Sales Offices, Studios	<ul> <li>Establishment and maintenance of business locations</li> </ul>	Digital	•Digital Arena
otudioo	(Relocation of Kobe Sales Office, etc.)		•education: iD
Production system	<ul> <li>Yumegaoka Plant(Machinery and equipment circulation equipment</li> </ul>		•milbon: iD
	investment, implementation)		<ul> <li>DX in field activities</li> </ul>
	<ul> <li>Thai Plant machinery and equipment</li> </ul>		•Smart Salon
Training	<ul> <li>Training Center (Land)</li> </ul>		(Store development, digital marketing)
		Others	<ul> <li>Internal infrastructure, research equipment, etc.</li> </ul>
🗊 2022 MILBON Co., Ltd.	86		Find Your Beauty <b>MILBON</b>

# **Return to Shareholders**

## Shareholder Return < Dividend Forecast >

(Unit : yen)	FY2020	[Before revision] FY2021	[After revision] FY2021	FY2022 Forecast
End of 2Q	27	30	30	34
End of FY	29	33	38	46
Total	56	63	68	80
Consolidated dividend payout ratio	43.3%	39.4%	42.6%	49.7%



With respect to the business forecasts included in this document, any statement that is not historical fact is a forward-looking statement based on information available and certain premises that are judged to be rational at the time of the announcement. Please be aware that actual results may differ from any forward-looking statements due to risks, uncertainties, and a number of other factors.

© 2022 MILBON Co., Ltd.